San Francisco Community Survey Fall 2024

Sponsored by

Conducted by



Emerson College

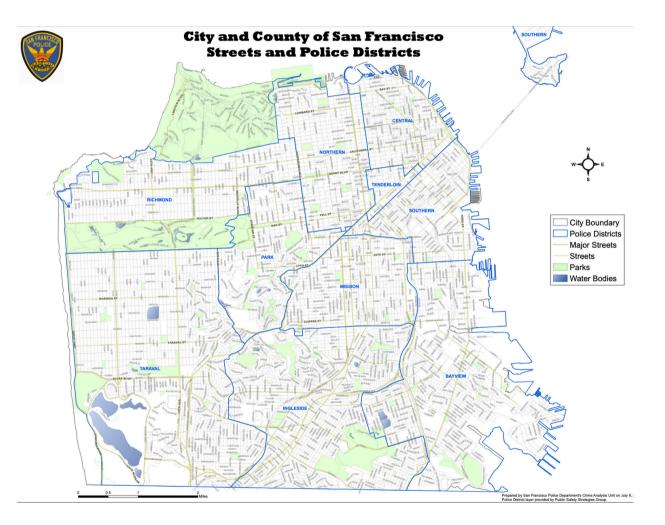
CONTENTS

METHODOLOGY, 3 CITYWIDE RESULTS, 4 BAY VIEW, 11 CENTRAL, 17 INGLESIDE, 23 MISSION, 29 NORTHERN, 35 **PARK**, 41 RICHMOND, 47 SOUTHERN, 53 TARAVAL, 59 **TENDERLOIN**, 65

METHODOLOGY

Emerson College Polling conducted a survey of San Francisco residents, commissioned by the San Francisco Police Department (SFPD). The sample size for the total sample is N=1,065, and each of the ten police districts has a sample size of n=107.

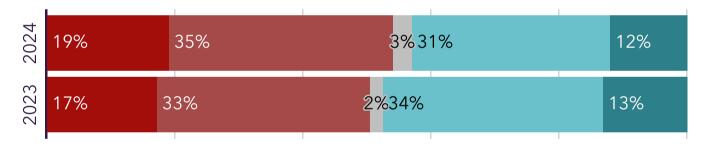
Data was weighted by San Francisco city parameters. The credibility interval, similar to a poll's margin of error, for the overall sample is +/- 2.9%; each police district has a credibility interval of +/- 9.5%. The survey was administered via cellphones via MMS-to-web, an online panel, and a consumer list of emails. Data was collected between September 23-30, 2024.



To what extent do you agree or disagree that the SFPD addresses problems that concern people in your neighborhood?

	Strongly	disagree 📕 Dis	agree	2	Don't know	Ag	ree	Stro	ngly agree
2024	12%	23%	8%	6	41%				15%
2023	12%	20%	7%	37	%			23%	

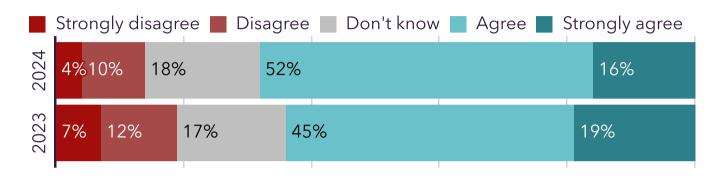
I frequently see police patrols in my neighborhood.



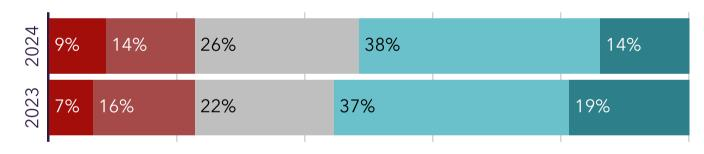
Police officers in your neighborhood can be relied on to be there when you need them.



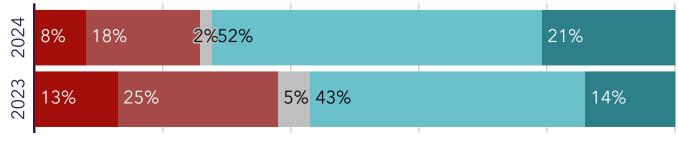
Police in my neighborhood treat people with respect.



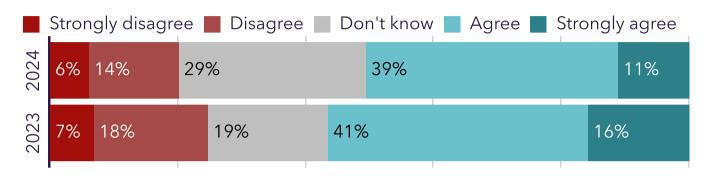
Police in my neighborhood take time to listen to people.



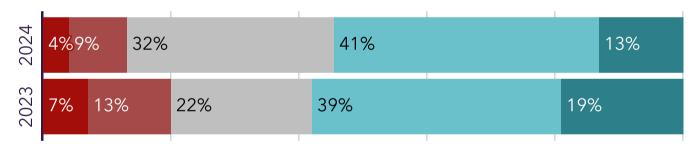
To what extent do you agree or disagree that in general, you feel safe in your neighborhood?



The SFPD officers de-escalate or reduce the tension in high stress situations.



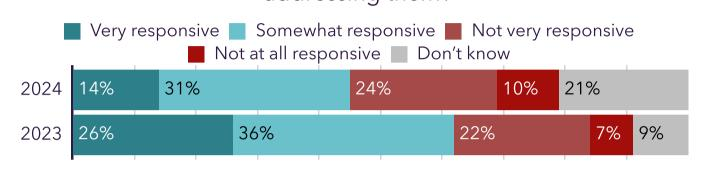
The police in my neighborhood only use force when necessary.



To what extent do you believe SFPD is effective at solving crimes?

	Ver Ver	-	ective 📕 Somew Very ineffectiv				neffectiv	/e
2024	13%	34%)	24%		17%		13%
2023	18%		40%		19%		13%	10%

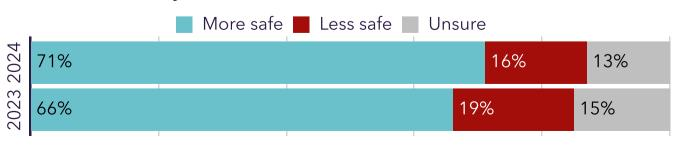
When public safety issues are brought up by the community, how responsive has the San Francisco Police Department been in addressing them?



If you could choose, would you prefer to see more or fewer SFPD officers patrolling your neighborhood?

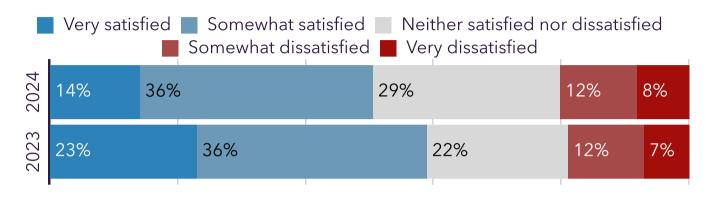


When you see a police officer in your neighborhood does that make you feel more safe or less safe?

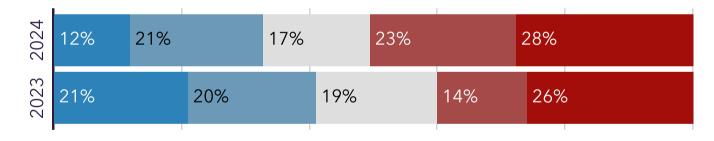


6

How satisfied are you with the job being done by the SFPD to address violent crime? (Murder, Rape, Assault, Robbery)



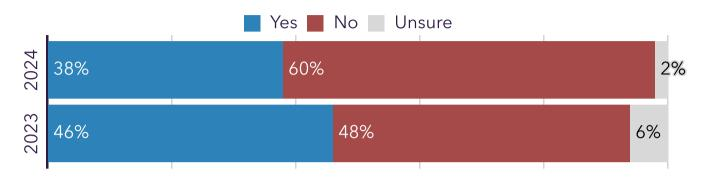
How satisfied are you with the job being done by the SFPD to address property crime? (Car Theft, Burglary, Arson, Car Break-ins)



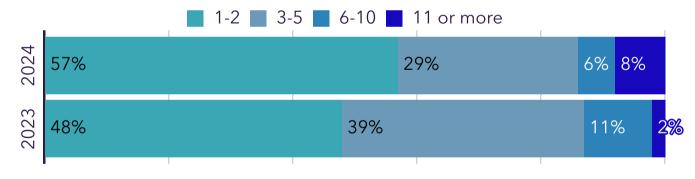
How satisfied are you with the job being done by the SFPD to address "quality-of-life" crimes? (Vandalism, public intoxication, etc)

2024	13%	19%	24%	179		7% 27%		, >
2023	15%	28%		18%		16%	2	23%

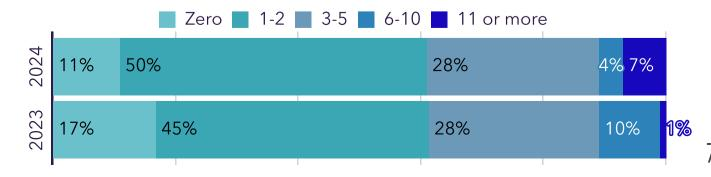
In the last 12 months, have you personally had any contact with the San Francisco police, in-person, over the phone, or in some other way?



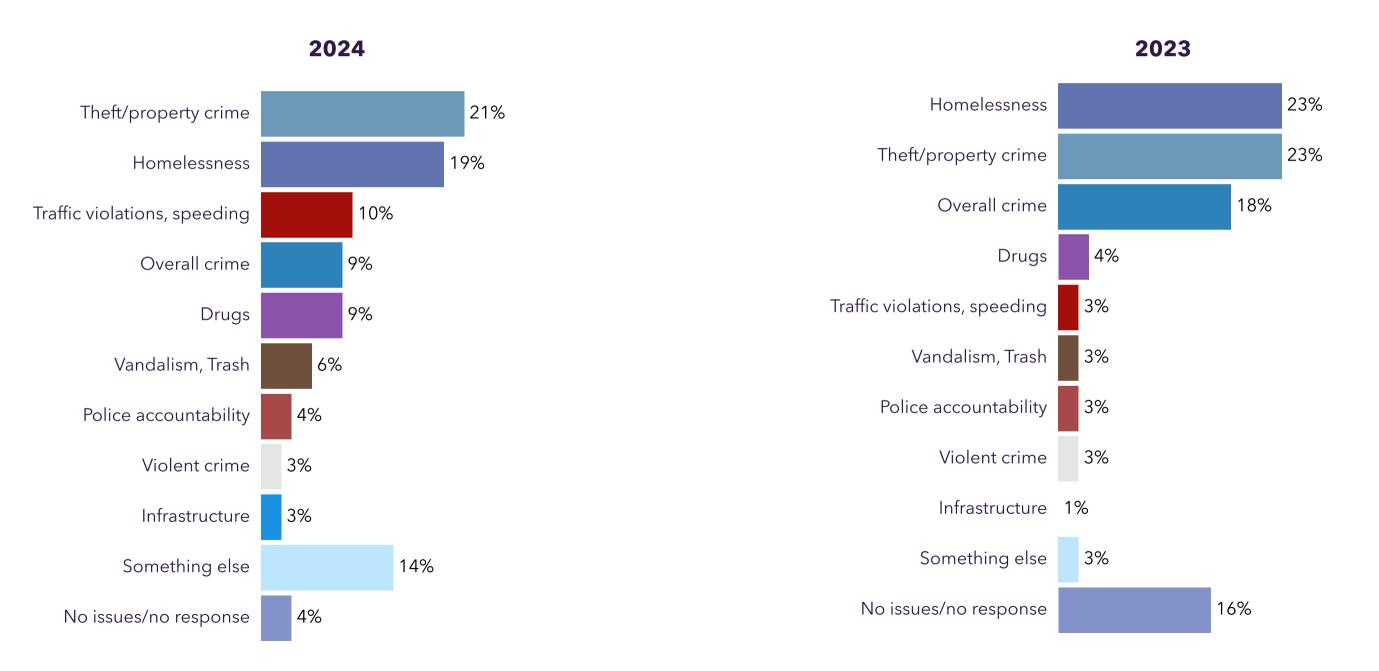
How many times have you interacted with a member or members of the SFPD in the last year?



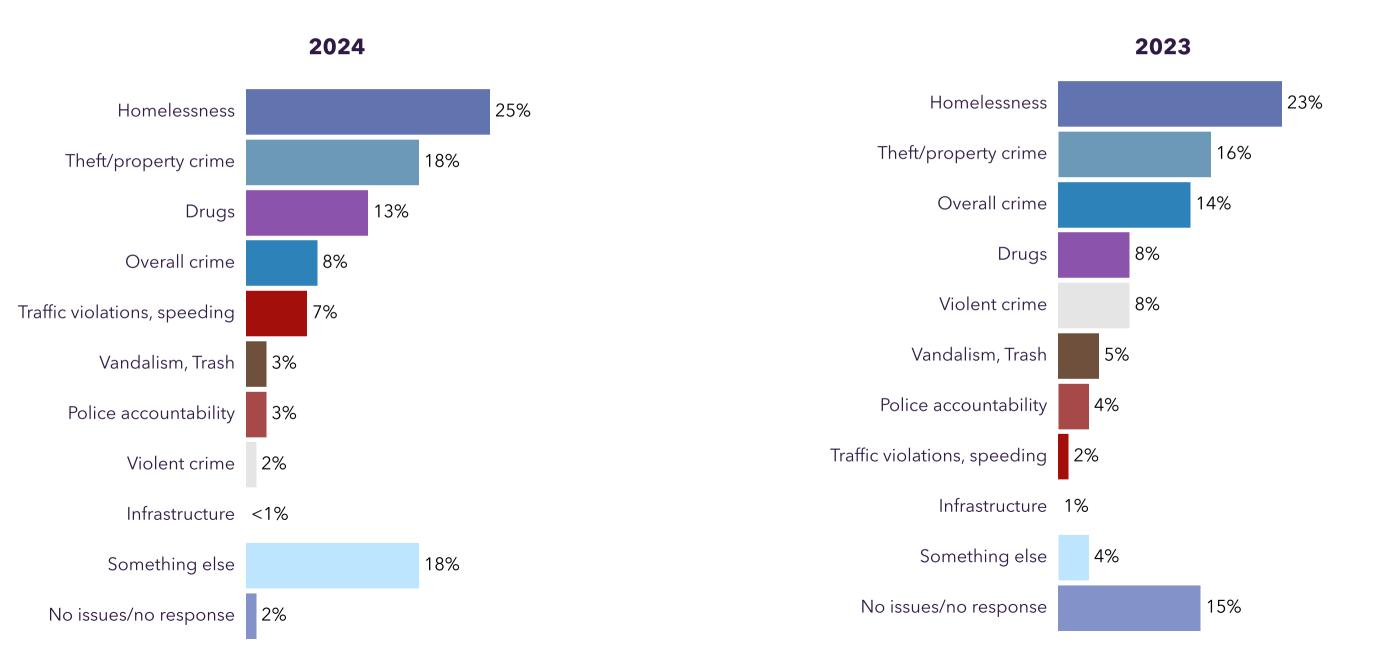
How many of the times you interacted with the SFPD in the last year were voluntary interactions?



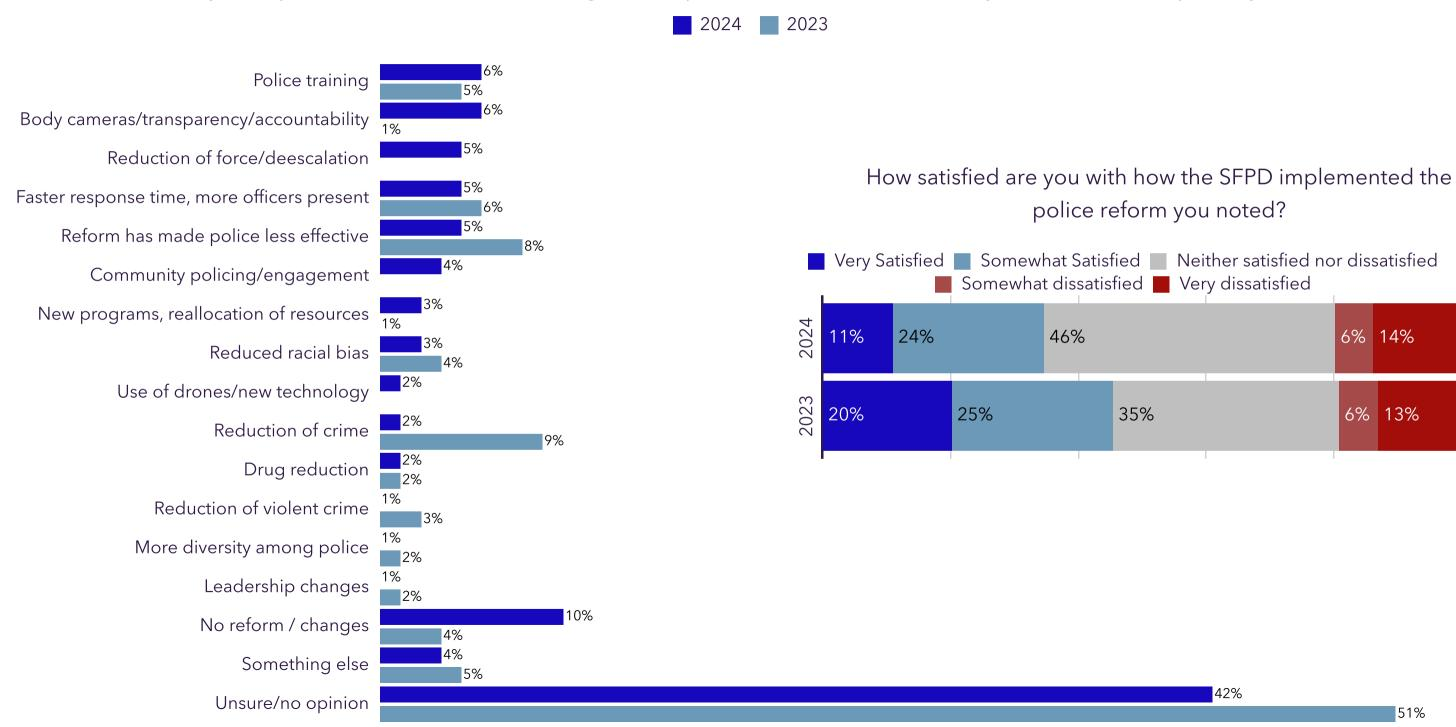
In your own words, what is the number one issue or problem in your neighborhood that you would like the police to deal with?



In your own words, what is the number one issue or problem across the whole city that you would like the police to deal with?



In your opinion, what was the most significant police reform undertaken by the SFPD in the past 5 years?



10

51%

6% 14%

6% 13%

To what extent do you agree or disagree that the SFPD addresses problems that concern people in your neighborhood?

Stron	gly di	sagree	Disagree	e 📃 I	Don't know	on't know 📕 Agree 📕 Stro		
Overall	12%	23%		8%	41%		15%	
2024	19%		18%	6%	41%		17%	
2023	023 8% 24%		10%		37%	22%		

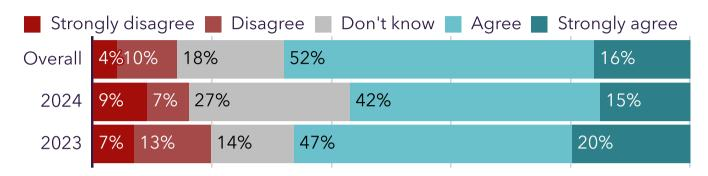
I frequently see police patrols in my neighborhood.

Overall	19%	35%	3	<mark>%</mark> 31%	12%
2024	18%	37%		29%	16%
2023	19%	28%	8%	30%	15%

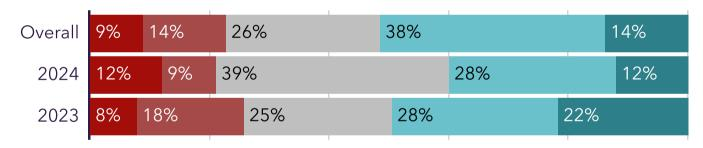
Police officers in your neighborhood can be relied on to be there when you need them.

Overall	15%	21%)	139	%	399	6		13%
2024	22%		15%	8%	8% 40%		1	6%	
2023	<mark>6%</mark> 35%				13%		27%	19%	, >

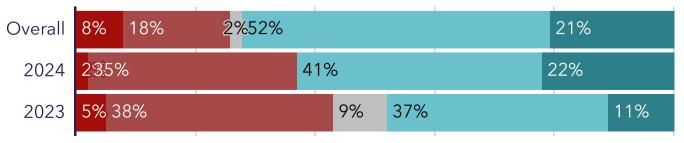
Police in my neighborhood treat people with respect.



Police in my neighborhood take time to listen to people.



To what extent do you agree or disagree that in general, you feel safe in your neighborhood?



The SFPD officers de-escalate or reduce the tension in high stress situations.

Stron	igly c	disagree	Disagree 📃 Don't kno			know 📕 Agree 📕 Strongly		
Overall	6%	14%	29%		39%		1	1%
2024	8% 5% 38%		6		44%			5%
2023	5%	13%	27%	379	%		19%	

The police in my neighborhood only use force when necessary.

Overall	<mark>4%</mark> 9%	329	%	41%	13%
2024	9%	9%	33%	35%	14%
2023	6% 16%		24%	35%	19%

To what extent do you believe SFPD is effective at solving crimes?

	Very eff		Somewhar y ineffective				fective	9
Overall	13%	34%		24%		17%		13%
2024	16%	299	%	29%		169	%	10%
2023	22%		37%		19%	1	3%	10%

When public safety issues are brought up by the community, how responsive has the San Francisco Police Department been in

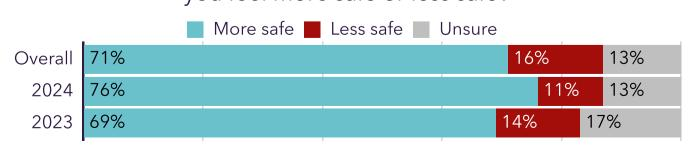
addressing them?

	Very respo		at responsive 📕 🛚		ry res	sponsive
		Not at all resp	onsive 📃 Don't k	now		
Overall	14%	31%	24%	10)%	21%
2024	18%	32%	15%	8%	27%	,
2023	18%	38%	26%		-	<mark>3%</mark> 16%

If you could choose, would you prefer to see more or fewer SFPD officers patrolling your neighborhood?

	More officers	patrolling	Fewer officers	patrolling	Unsure	
Overall	72%			149	6 14	%
2024	82%				10%	8%
2023	67%			19%	14	%

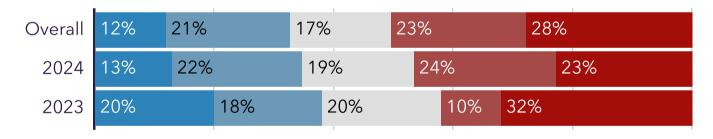
When you see a police officer in your neighborhood does that make you feel more safe or less safe?



How satisfied are you with the job being done by the SFPD to address violent crime? (Murder, Rape, Assault, Robbery)

Ner 📃 Ver	 Very satisfied Somewhat satisfied Very dissatisfied Somewhat dissatisfied Very dissatisfied 										
Overall	14% 36%			29%		12%	8%				
2024	19%		6%			17%	8%	11%			
2023	22%		30%		19%	14%	1	5%			

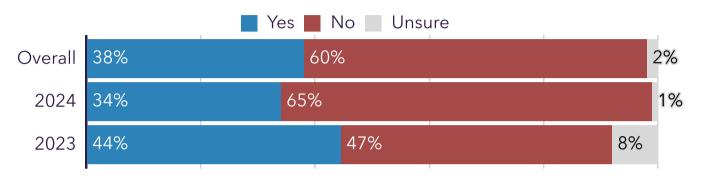
How satisfied are you with the job being done by the SFPD to address property crime? (Car Theft, Burglary, Arson, Car Break-ins)



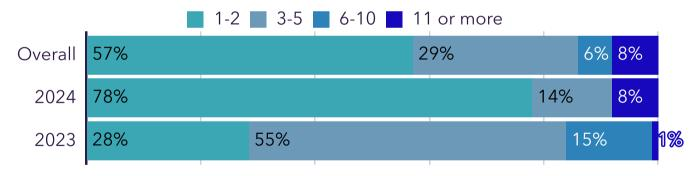
How satisfied are you with the job being done by the SFPD to address "quality-of-life" crimes? (Vandalism, public intoxication, etc)

Overall	13%	19%		24%			17%	279	%
2024	14%	24%			9%	31%			23%
2023	21%		17%		20%		22%		20%

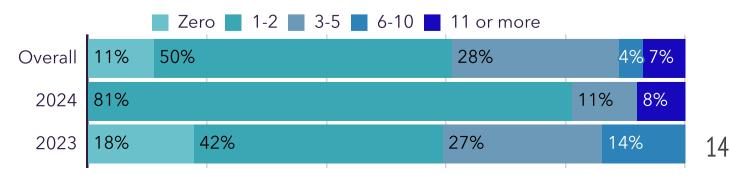
In the last 12 months, have you personally had any contact with the San Francisco police, in-person, over the phone, or in some other way?



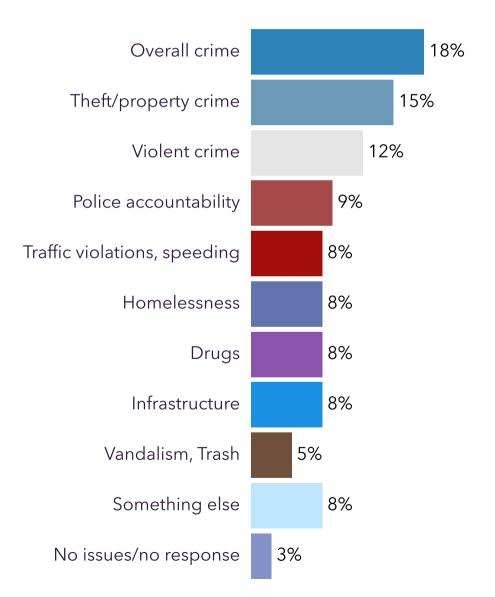
How many times have you interacted with a member or members of the SFPD in the last year?



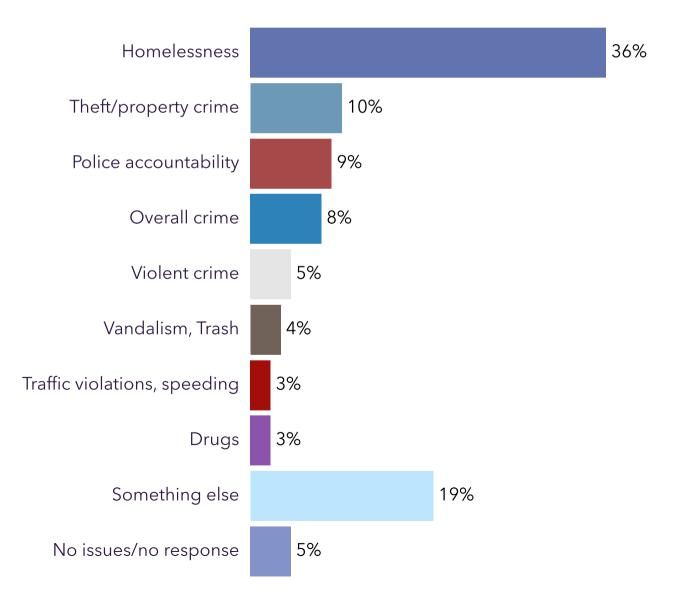
How many of the times you interacted with the SFPD in the last year were voluntary interactions?



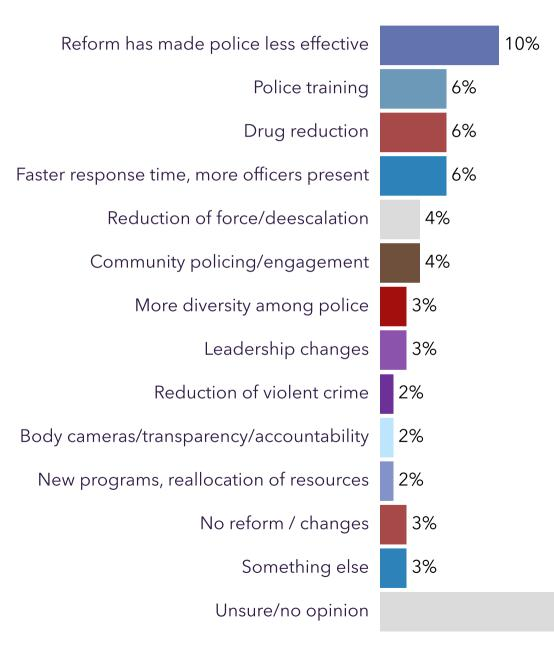
In your own words, what is the number one issue or problem in your neighborhood that you would like the police to deal with?



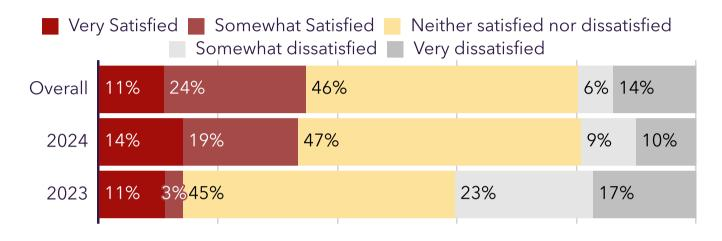
In your own words, what is the number one issue or problem across the whole city that you would like the police to deal with?



In your opinion, what was the most significant police reform undertaken by the SFPD in the past 5 years?



How satisfied are you with how the SFPD implemented the police reform you noted?



To what extent do you agree or disagree that the SFPD addresses problems that concern people in your neighborhood?

Strongly disagree			Disagree	è	Don't know	Agree 📕 St	rongly agree
Overall	12%	23%		8%	41%		15%
2024	10%	24%		8%	48%		10%
2023	11%	17%	12%	4	11%		20%

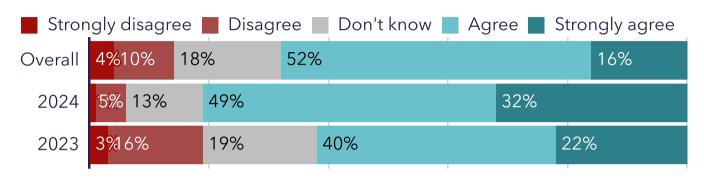
I frequently see police patrols in my neighborhood.

Overall	19%		35%		3%31%	12%
2024	13% 32%)	8%	31%	17%
2023	<mark>5%</mark> 39%			3%44	.%	9%

Police officers in your neighborhood can be relied on to be there when you need them.

Overall	15%	5% 21%		13%	39%	13	%	
2024	16%		10%	10%	55%			8%
2023	8%	31%			8%	38%	16%	

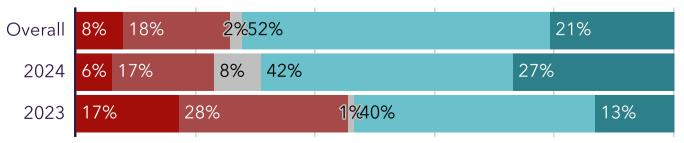
Police in my neighborhood treat people with respect.



Police in my neighborhood take time to listen to people.



To what extent do you agree or disagree that in general, you feel safe in your neighborhood?



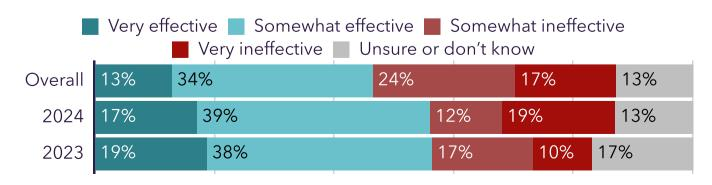
The SFPD officers de-escalate or reduce the tension in high stress situations.

Strongly disagree			Disa	agree 📃	Don't	know	Agree	Strong	ly agree
Overall	6% 14% 299		29%)		39%			11%
2024	1124% 15%		6	59%					10%
2023	7% 19%		1	8%	43%	6			14%

The police in my neighborhood only use force when necessary.

Overall	4%9%	6 32%			41%	1	13%
2024	11%1 %	31%			36%	21%	
2023	8%	13%	18%	40%		21%	

To what extent do you believe SFPD is effective at solving crimes?



When public safety issues are brought up by the community, how responsive has the San Francisco Police Department been in

addressing them?

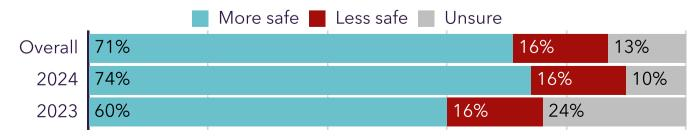
	📕 Very responsive 📕 Somewhat responsive 📕 Not very responsive										
Not at all responsive 📃 Don't know											
Overall	14%	31%		24	%		10%	21%			
2024	17%	33	%		20%		8%	22%			
2023	22%		37%			28%			7%	7%	

If you could choose, would you prefer to see more or fewer SFPD officers patrolling your neighborhood?

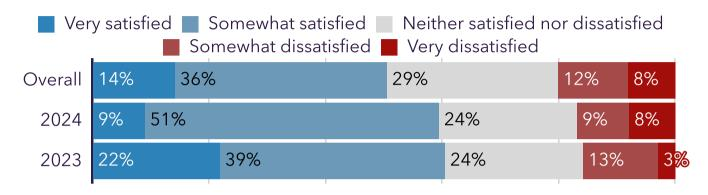
	More officers	patrolling 📕	Fewer officers	patrolling	g 📃 Uns	ure
Overall	72%				14%	14%
2024	64%			15%	22%	, >
2023	74%				12%	14%

When you see a police officer in your neighborhood does that make

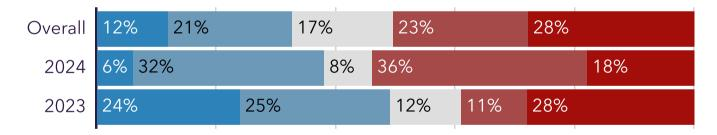
you feel more safe or less safe?



How satisfied are you with the job being done by the SFPD to address violent crime? (Murder, Rape, Assault, Robbery)



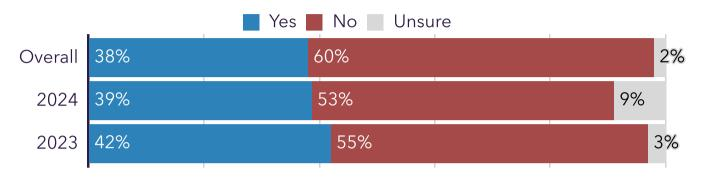
How satisfied are you with the job being done by the SFPD to address property crime? (Car Theft, Burglary, Arson, Car Break-ins)



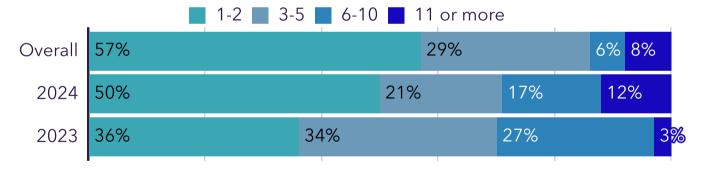
How satisfied are you with the job being done by the SFPD to address "quality-of-life" crimes? (Vandalism, public intoxication, etc)

Overall	13%	19%	24%		17%		27%
2024	8% 23%	6	20%	159	%	35%	
2023	15%	30%		11%	13%	31	%

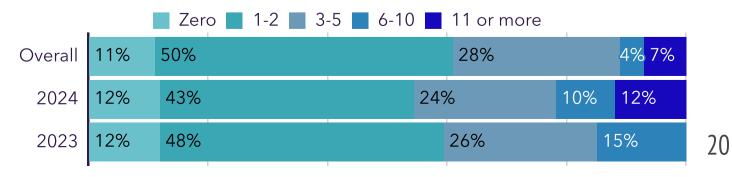
In the last 12 months, have you personally had any contact with the San Francisco police, in-person, over the phone, or in some other way?



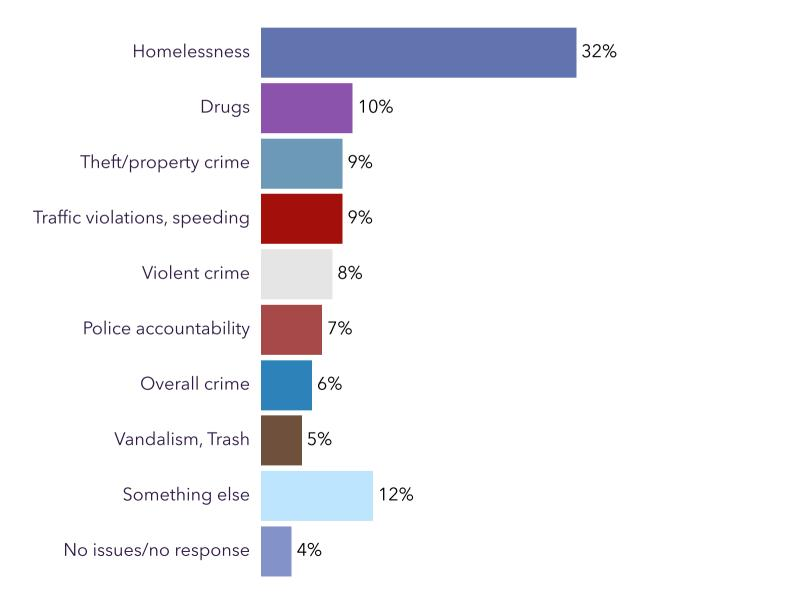
How many times have you interacted with a member or members of the SFPD in the last year?

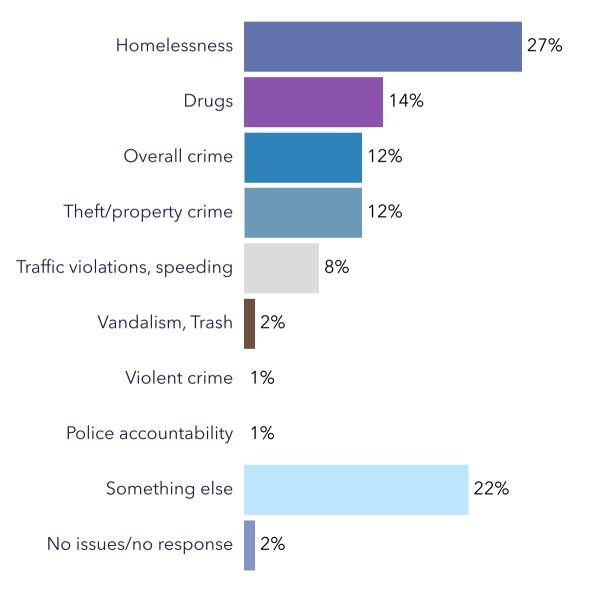


How many of the times you interacted with the SFPD in the last year were voluntary interactions?



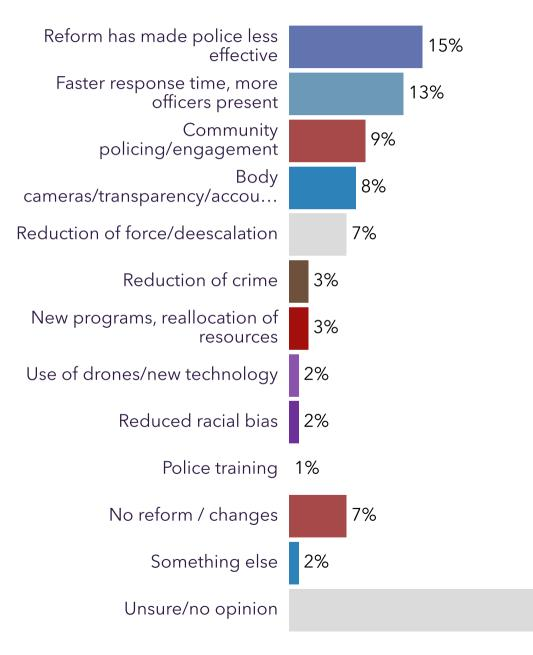
In your own words, what is the number one issue or problem in your neighborhood that you would like the police to deal with? In your own words, what is the number one issue or problem across the whole city that you would like the police to deal with?



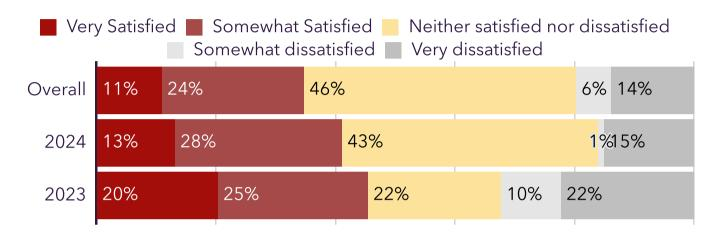


30%

In your opinion, what was the most significant police reform undertaken by the SFPD in the past 5 years?



How satisfied are you with how the SFPD implemented the police reform you noted?



To what extent do you agree or disagree that the SFPD addresses problems that concern people in your neighborhood?

Stron	igly dis	agree	Disagree 📃 Don't know				Agree 📕 Strongly agree				
Overall	12%	23%		8%	41%				1	5%	
2024	9%	36%			20%		30%				6%
2023	12%	10%	16%	349	%		2	29%			

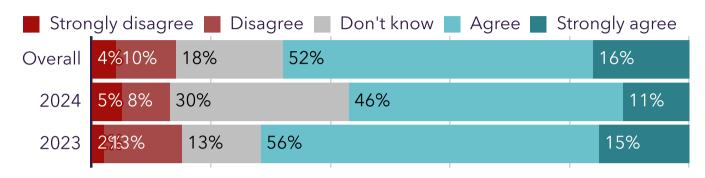
I frequently see police patrols in my neighborhood.

Overall	19%	35%		3%31%		12%	
2024	36%		35%		<mark>2%</mark> 23%		5%
2023	19%	32%		<mark>2%</mark> 34%		13%	

Police officers in your neighborhood can be relied on to be there when you need them.

Overall	15%	21%	% 13%		39%		13%	
2024	19% 26%			18	%	28%		9%
2023	20% 7% <mark>3% 50</mark> %		%				20%	

Police in my neighborhood treat people with respect.



Police in my neighborhood take time to listen to people.



To what extent do you agree or disagree that in general, you feel safe in your neighborhood?



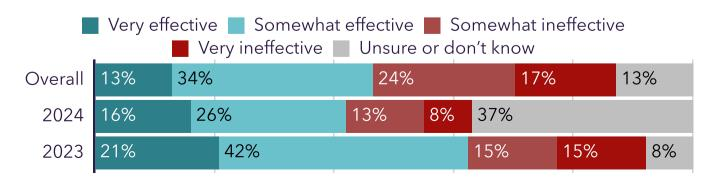
The SFPD officers de-escalate or reduce the tension in high stress situations.

Stron	igly c	lisagree	Disagree	📕 Don't know 📕 Agree 📕	Strongly agree
Overall	6%	14%	29%	39%	11%
2024	7%	11%	44%	30%	8%
2023	12/29	%	5% 62%		10%

The police in my neighborhood only use force when necessary.

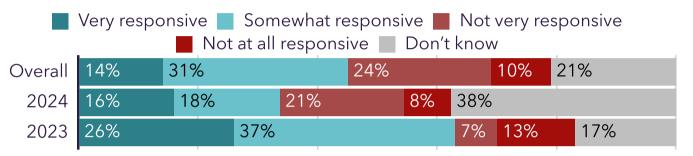
Overall	<mark>4%</mark> 9%	32%		41%		13%		
2024	<mark>5%</mark> 9%	52%			26%		9%	
2023	18%	10%	57%			16%		

To what extent do you believe SFPD is effective at solving crimes?



When public safety issues are brought up by the community, how responsive has the San Francisco Police Department been in

addressing them?



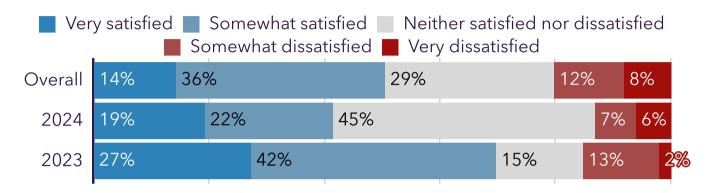
If you could choose, would you prefer to see more or fewer SFPD officers patrolling your neighborhood?

	More officers	patrolling	Fewer officers	patrollir	ng 📃 I	Unsur	re
Overall	72%				14%		14%
2024	62%			9%	28%		
2023	58%		2	22%		20%	,

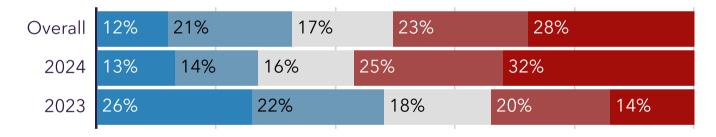
When you see a police officer in your neighborhood does that make

you feel more safe or less safe?More safeUnsureOverall71%16%202470%21%202365%21%

How satisfied are you with the job being done by the SFPD to address violent crime? (Murder, Rape, Assault, Robbery)



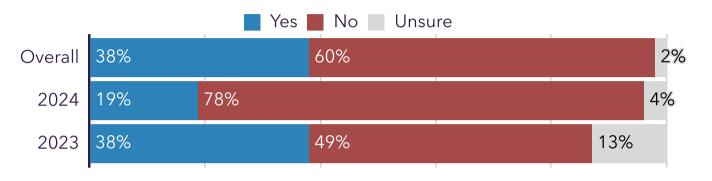
How satisfied are you with the job being done by the SFPD to address property crime? (Car Theft, Burglary, Arson, Car Break-ins)



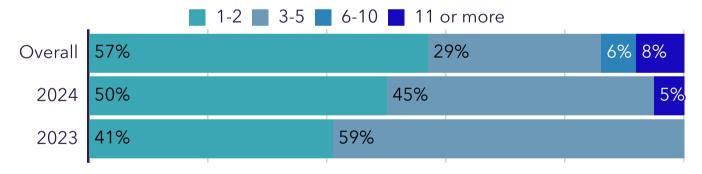
How satisfied are you with the job being done by the SFPD to address "quality-of-life" crimes? (Vandalism, public intoxication, etc)

Overall	13%	19%		24%	17%	279	6	
2024	4%22%		31%	, >	16%	279	/ 0	
2023	26%		31%	, S	22%		13%	8%

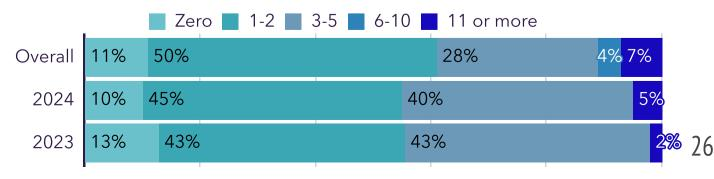
In the last 12 months, have you personally had any contact with the San Francisco police, in-person, over the phone, or in some other way?



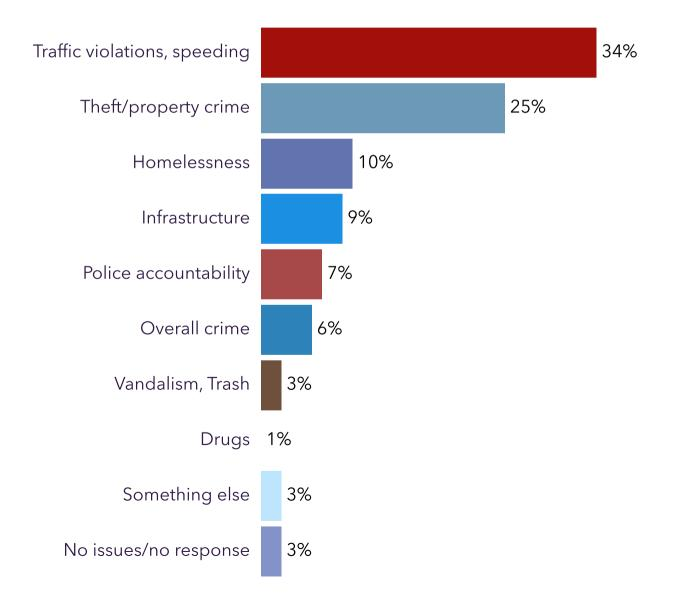
How many times have you interacted with a member or members of the SFPD in the last year?



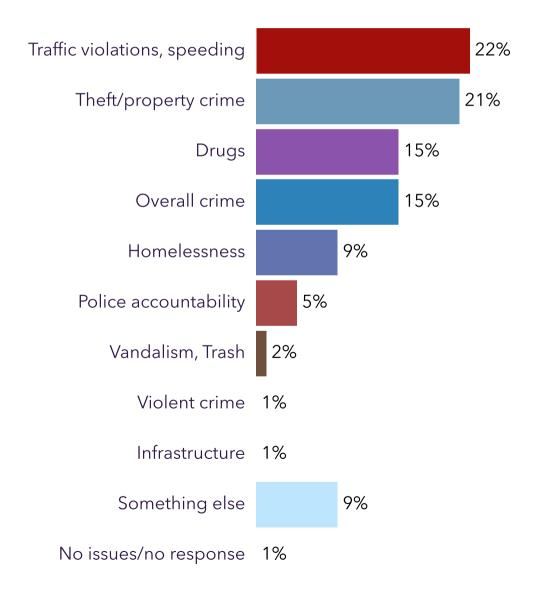
How many of the times you interacted with the SFPD in the last year were voluntary interactions?



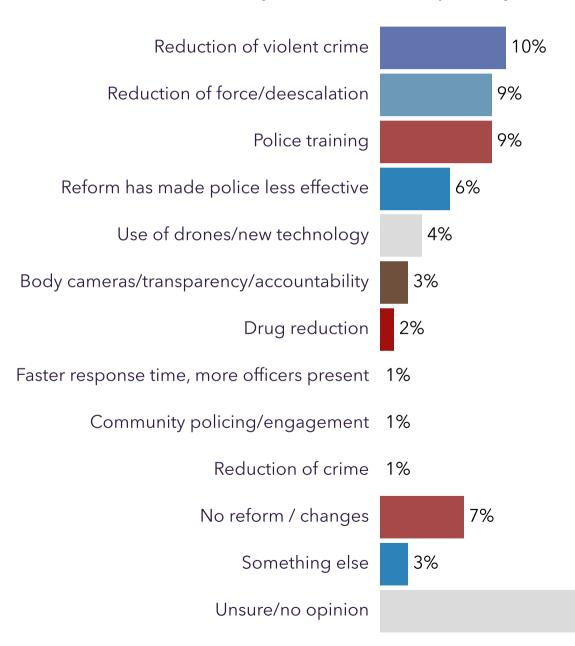
In your own words, what is the number one issue or problem in your neighborhood that you would like the police to deal with?



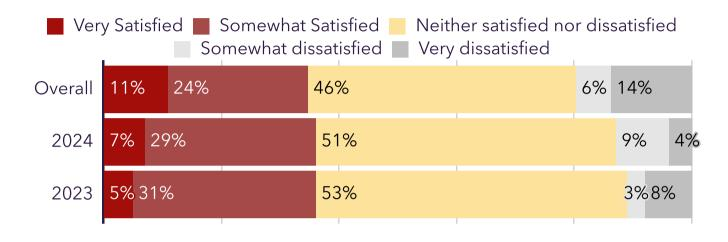
In your own words, what is the number one issue or problem across the whole city that you would like the police to deal with?



In your opinion, what was the most significant police reform undertaken by the SFPD in the past 5 years?



How satisfied are you with how the SFPD implemented the police reform you noted?



To what extent do you agree or disagree that the SFPD addresses problems that concern people in your neighborhood?

📕 Strongly disagree 📕 Disagree 📕 Don't know 📕 Agree 📕 Strongly agree									
Overall	12%	239	%		8%	41%			15%
2024	17%		10%	8%	55%				10%
2023	20%		25%			<mark>2%</mark> 41%			13%

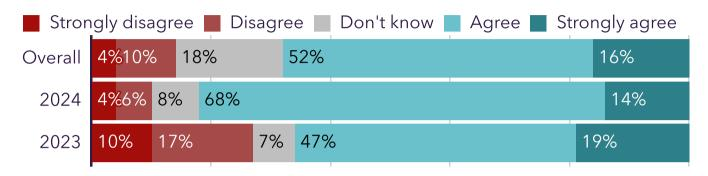
I frequently see police patrols in my neighborhood.

Overall	19%	35%	3% <mark>3</mark>	1%	12%	>
2024	19%	36%	5%	36%		5%
2023	20%	42%		<mark>2%</mark> 28%	8	%

Police officers in your neighborhood can be relied on to be there when you need them.

Overall	15%	21%	13%	39%	13%
2024	15%	18%	19%	44%	5%
2023	11%	33%		8% 36%	13%

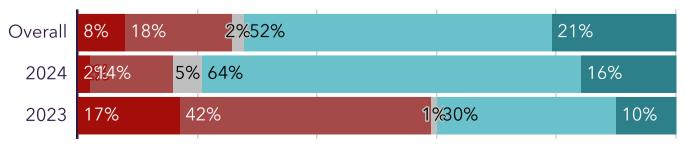
Police in my neighborhood treat people with respect.



Police in my neighborhood take time to listen to people.

Overall	9%	14%	26%		38%		14%
2024	<mark>5%</mark> 20	%	26%		36%		13%
2023	10%	25%		17%	29%	19%	,

To what extent do you agree or disagree that in general, you feel safe in your neighborhood?



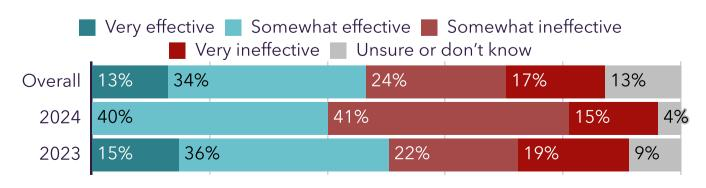
The SFPD officers de-escalate or reduce the tension in high stress situations.

Stron	Strongly disagree			Disagree			Don'	t know	Ag	ree	Strong	y agree
Overall	6%	14%		29	%			39%				11%
2024	8%	16'	%		37%				26%	, >		13%
2023	11%		21%			15%	ŕ	43%				10%

The police in my neighborhood only use force when necessary.

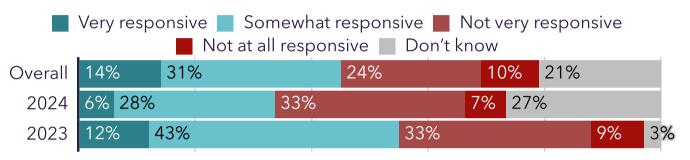
Overall	4%9	%	32%		41%		13%
2024	7%	8%	35%		44%		7%
2023	6%	16%		23%	38%	17	%

To what extent do you believe SFPD is effective at solving crimes?



When public safety issues are brought up by the community, how responsive has the San Francisco Police Department been in

addressing them?

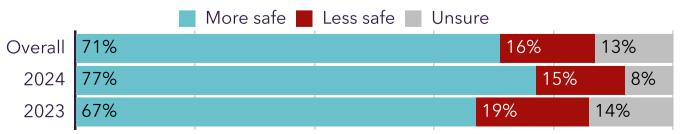


If you could choose, would you prefer to see more or fewer SFPD officers patrolling your neighborhood?

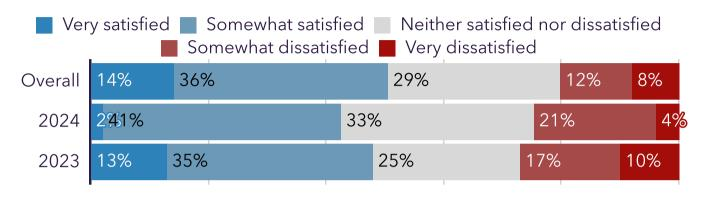
	More officers	patrolling	Fewer officers	patrolling 📃	Jnsui	re
Overall	72%			14%		14%
2024	80%				6%	14%
2023	78%				11%	11%

When you see a police officer in your neighborhood does that make





How satisfied are you with the job being done by the SFPD to address violent crime? (Murder, Rape, Assault, Robbery)



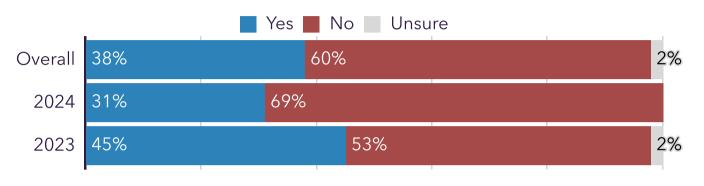
How satisfied are you with the job being done by the SFPD to address property crime? (Car Theft, Burglary, Arson, Car Break-ins)

Overall	12%	21%		17%		23%	28%	
2024	221%		22%		36%	6		20%
2023	11%	12%	27%			18%	31%	

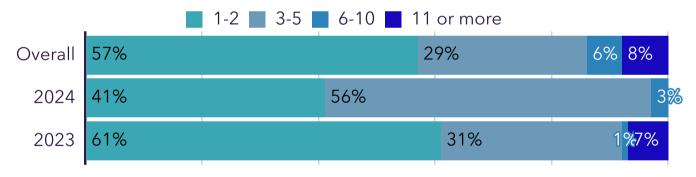
How satisfied are you with the job being done by the SFPD to address "quality-of-life" crimes? (Vandalism, public intoxication, etc)

Overall	13%	19%	24%	17%	27%
2024	<mark>4%</mark> 8%	34%	2	26%	29%
2023	11%	21%	18%	21%	30%

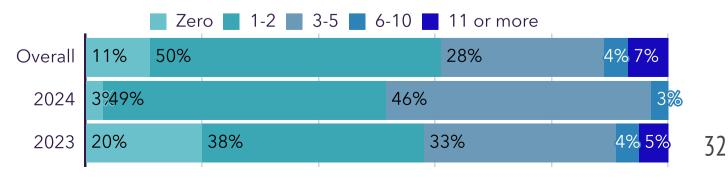
In the last 12 months, have you personally had any contact with the San Francisco police, in-person, over the phone, or in some other way?



How many times have you interacted with a member or members of the SFPD in the last year?

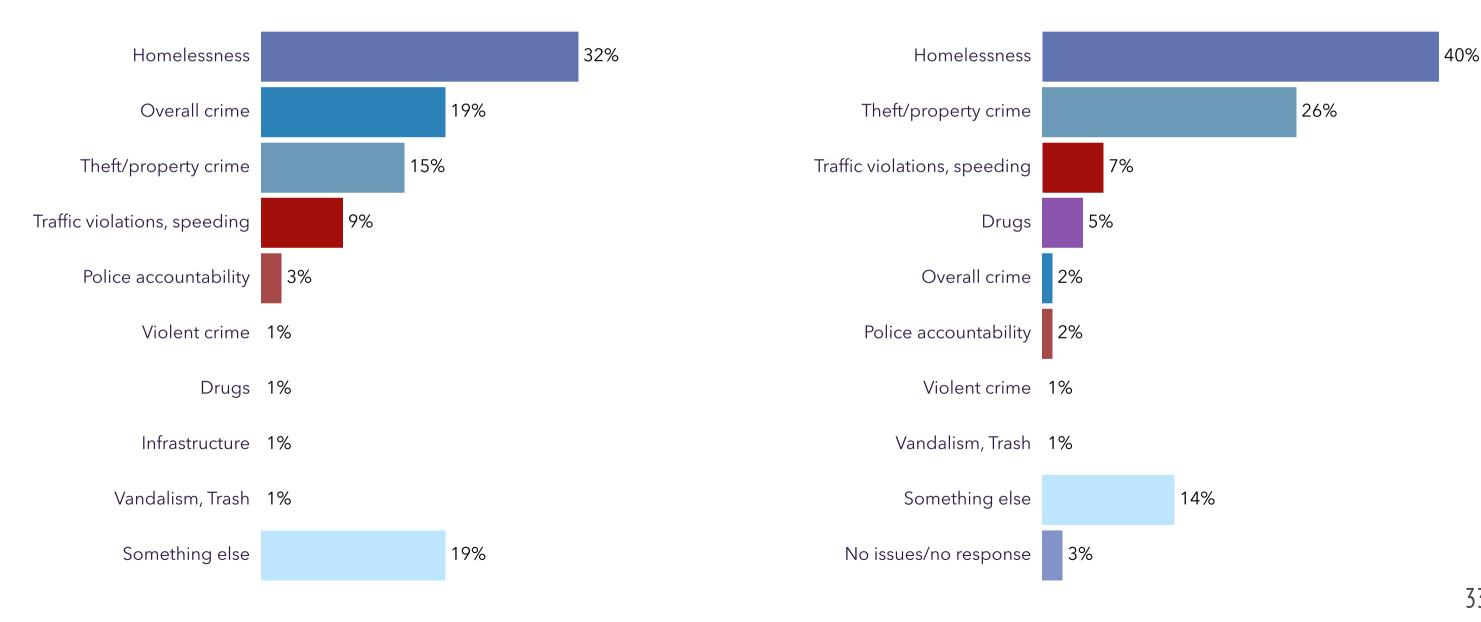


How many of the times you interacted with the SFPD in the last year were voluntary interactions?

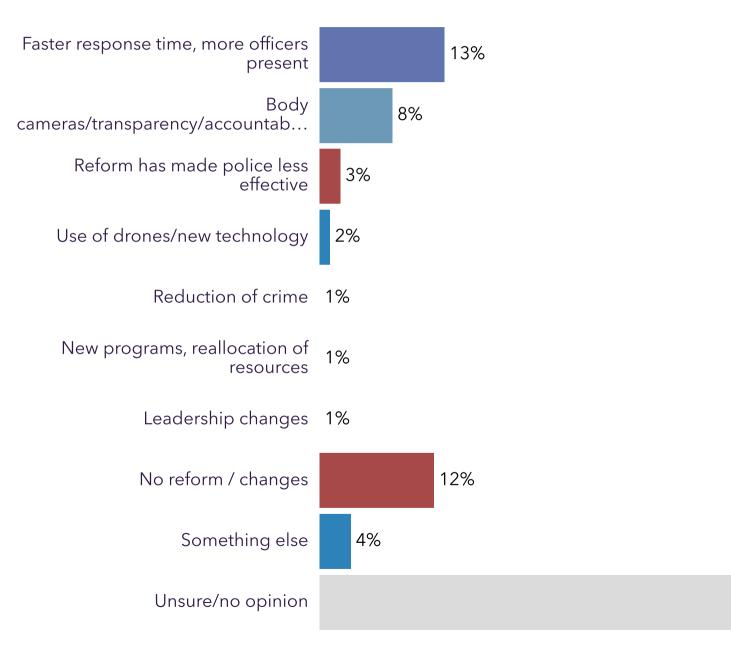


In your own words, what is the number one issue or problem in your neighborhood that you would like the police to deal with?

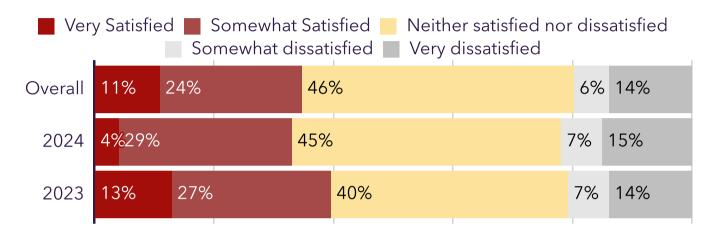
In your own words, what is the number one issue or problem across the whole city that you would like the police to deal with?



In your opinion, what was the most significant police reform undertaken by the SFPD in the past 5 years?



How satisfied are you with how the SFPD implemented the police reform you noted?



NORTHERN RESULTS

NORTHERN RESULTS

To what extent do you agree or disagree that the SFPD addresses problems that concern people in your neighborhood?

📕 Strongly disagree 📕 Disagree 📕 Don't know 📕 Agree 📕 Strongly agree										
Overall	12%	23%		8%	41%			159	6	
2024	9% 3	4%			12%	36%			9%	
2023	19%		16%	7%	31%		27%			

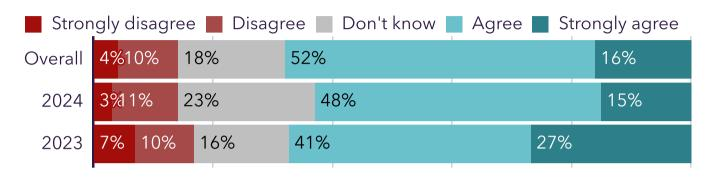
I frequently see police patrols in my neighborhood.

Overall	19% 35%		%	3% <mark>3</mark>	12%		
2024	24%		47%		<mark>3%22%</mark>		5%
2023	14%	38%		1 <mark>%33%</mark>		14%	

Police officers in your neighborhood can be relied on to be there when you need them.

Overall	15% 21%		%		13%		39%				13%	
2024	20%		29%				17%		24%		10%	
2023	14%	16%	, D	13%)	36%	, ວ			21%		

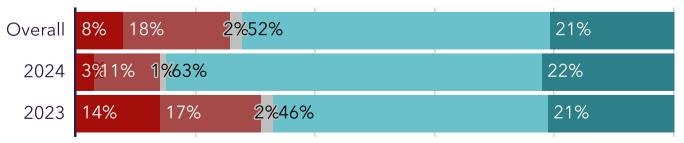
Police in my neighborhood treat people with respect.



Police in my neighborhood take time to listen to people.

Overall	9%	14%	26%	38%	14%
2024	12%	8%	34%	33%	13%
2023	11%	11%	23%	35%	20%

To what extent do you agree or disagree that in general, you feel safe in your neighborhood?



The SFPD officers de-escalate or reduce the tension in high stress situations.

Strongly disagree			D	Disagree	Don't	know	Ag	gree 🔳 S	Strongly	agree
Overall	6%	14%	29	%		39%				11%
2024	8%	17%		42%				26%		8%
2023	7%	16%	ŕ	14%	42%				21%	

The police in my neighborhood only use force when necessary.

Overall	<mark>4%</mark> 9%	32%	, ,	4	41%			13%
2024	<mark>4%</mark> 10%	39%	6			34%		13%
2023	6% 14%		23%	36	%		22%	

To what extent do you believe SFPD is effective at solving crimes?

Very effective Somewhat effective Somewhat ineffective Very ineffective Unsure or don't know											
Overall	13%	34%		24%	17%	13%					
2024	8%	19%	25%	26%	22%						
2023	26%		23%	26%	14%	11%					

When public safety issues are brought up by the community, how responsive has the San Francisco Police Department been in

addressing them?

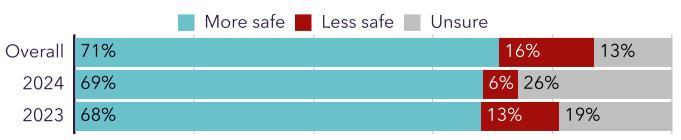
Very responsive 📃 Somewhat responsive 📕 Not very responsive 📕 Not at all responsive 📕 Don't know										
Overall	14%	31%	· · · ·	24%	1	10%	21%			
2024	12%	31%		15%	20%		22%			
2023	31%		26%		26%		8% 9%			

If you could choose, would you prefer to see more or fewer SFPD officers patrolling your neighborhood?

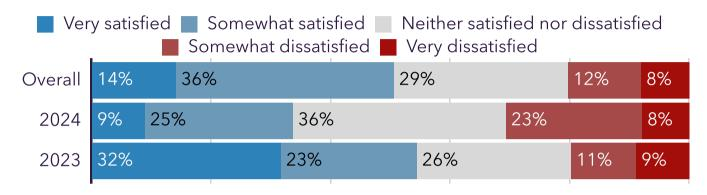
	More officers	patrolling 📕	Fewer officers	patrolling 📃 l	Jnsure	
Overall	72%			14%	14%	
2024	76%			<mark>4%</mark>	20%	
2023	74%			19%	6 7	7%

When you see a police officer in your neighborhood does that make

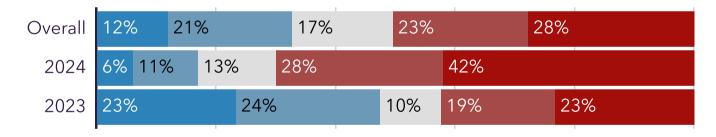
you feel more safe or less safe?



How satisfied are you with the job being done by the SFPD to address violent crime? (Murder, Rape, Assault, Robbery)



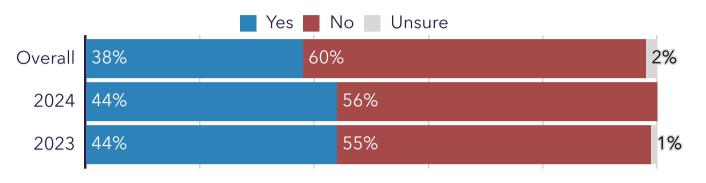
How satisfied are you with the job being done by the SFPD to address property crime? (Car Theft, Burglary, Arson, Car Break-ins)



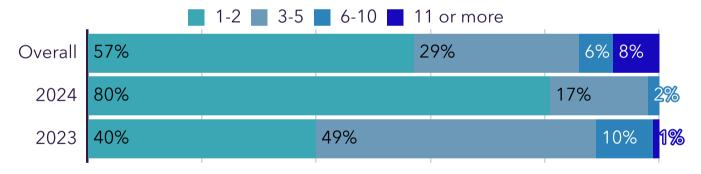
How satisfied are you with the job being done by the SFPD to address "quality-of-life" crimes? (Vandalism, public intoxication, etc)

Overall	13%	19%		24%		17%	2	7%
2024	8% 129	%	32%		17	%	31%	
2023	20%		26%		13%	17%		24%

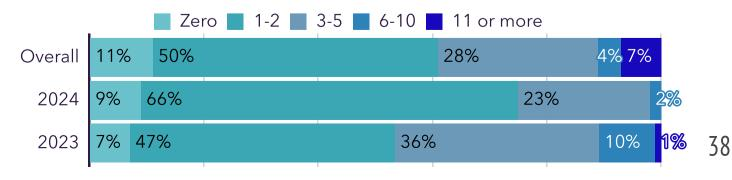
In the last 12 months, have you personally had any contact with the San Francisco police, in-person, over the phone, or in some other way?



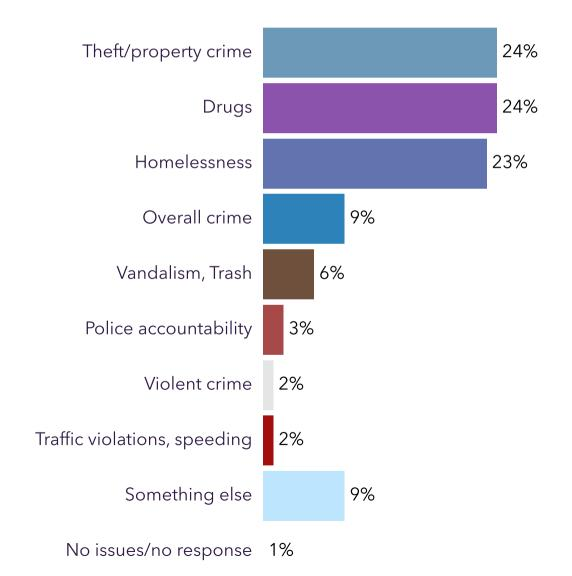
How many times have you interacted with a member or members of the SFPD in the last year?

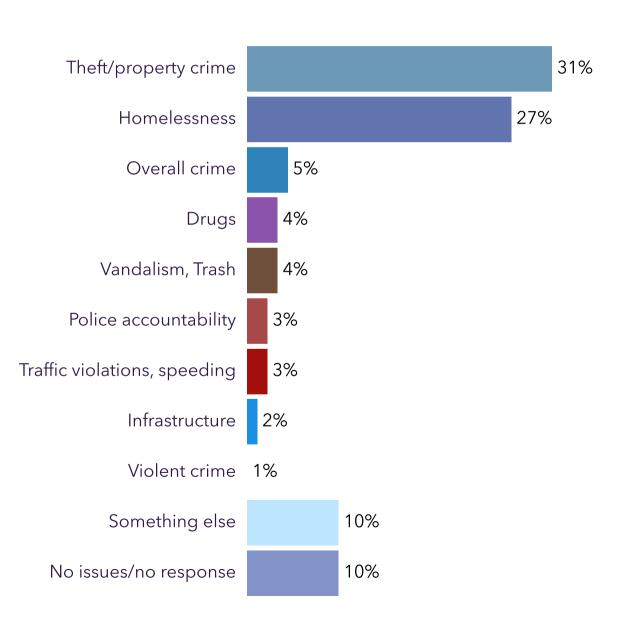


How many of the times you interacted with the SFPD in the last year were voluntary interactions?

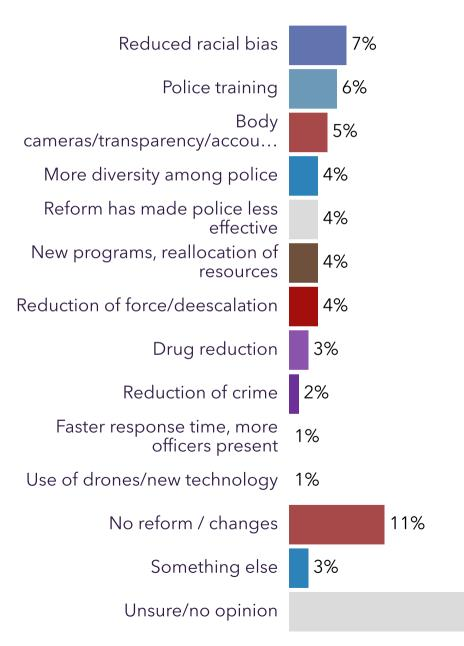


In your own words, what is the number one issue or problem in your neighborhood that you would like the police to deal with? In your own words, what is the number one issue or problem across the whole city that you would like the police to deal with?

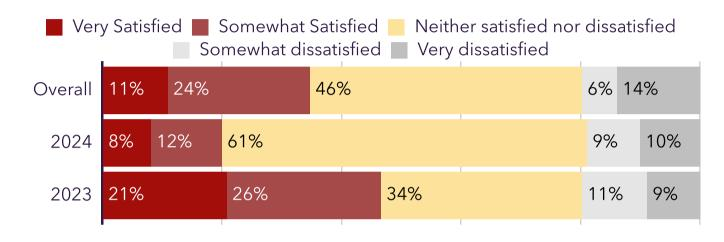




In your opinion, what was the most significant police reform undertaken by the SFPD in the past 5 years?



How satisfied are you with how the SFPD implemented the police reform you noted?



To what extent do you agree or disagree that the SFPD addresses problems that concern people in your neighborhood?

Stron	📕 Strongly disagree 📕 Disagree 📕 Don't know 📕 Agree 📕 Strongly agree									
Overall	12%	23%		8%	41%			15%		
2024	2209	%	20%		32%		27%			
2023	7%	14%	20%		41%			20%		

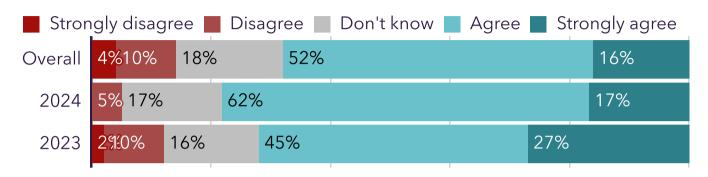
I frequently see police patrols in my neighborhood.

Overall	19%		35%		3%3	31%	12%
2024	9%	24%		<mark>1%</mark> 57%	,)		9%
2023	18%		37%		5%	28%	12%

Police officers in your neighborhood can be relied on to be there when you need them.

Overall	15%)	21%		139	%	39%		13%
2024	6%	12%	6%	51%				26%	
2023	8%	24%			17%		37%		14%

Police in my neighborhood treat people with respect.



Police in my neighborhood take time to listen to people.

Overall	9%	14%	26%		38%		14%
2024	<mark>5%</mark> 5%	6 22%		51%		1	7%
2023	<mark>4%</mark> 14	%	27%		33%	22%	

To what extent do you agree or disagree that in general, you feel safe in your neighborhood?



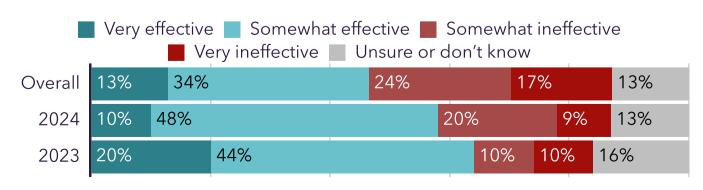
The SFPD officers de-escalate or reduce the tension in high stress situations.

Strongly disagree			Disagree	Don't	know	Agree 🗖 S	Strongly	/ agree
Overall	6%	14%	29%		39%			11%
2024	3%89	% 39%			36%		1	4%
2023	7%	11%	28%	4()%		1	4%

The police in my neighborhood only use force when necessary.

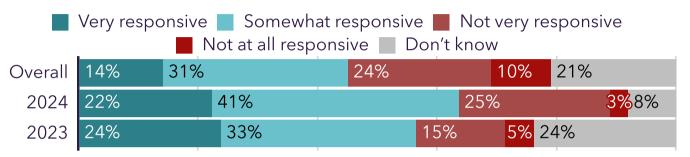
Overall	<mark>4%</mark> 9%	32%		41%	13%
2024	4 <mark>%</mark> 28%		53%		15%
2023	29:6%	29%		36%	16%

To what extent do you believe SFPD is effective at solving crimes?



When public safety issues are brought up by the community, how responsive has the San Francisco Police Department been in

addressing them?

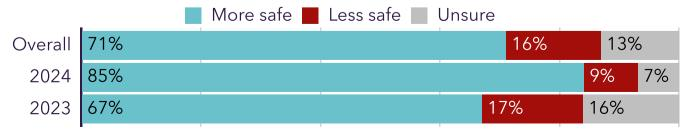


If you could choose, would you prefer to see more or fewer SFPD officers patrolling your neighborhood?

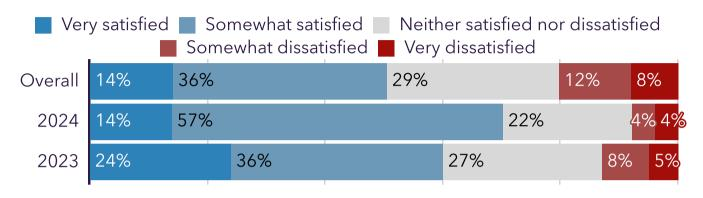
	More officers	patrolling	Fewer officers	patro	ling 📃 L	Insi	ure	
Overall	72%				14%		14%	
2024	86%		1				9%	5%
2023	67%				18%		16%	

When you see a police officer in your neighborhood does that make

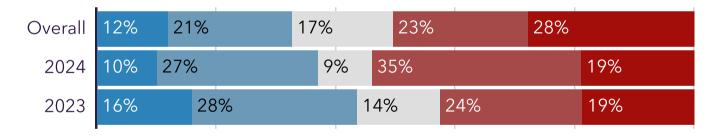




How satisfied are you with the job being done by the SFPD to address violent crime? (Murder, Rape, Assault, Robbery)



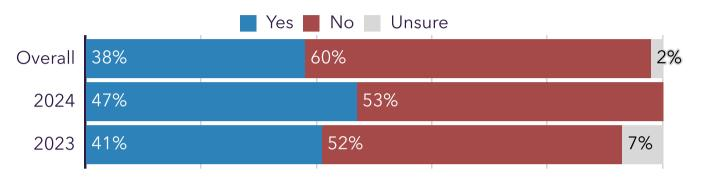
How satisfied are you with the job being done by the SFPD to address property crime? (Car Theft, Burglary, Arson, Car Break-ins)



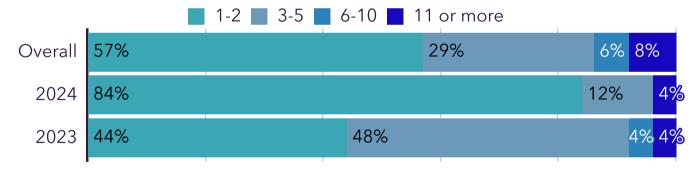
How satisfied are you with the job being done by the SFPD to address "quality-of-life" crimes? (Vandalism, public intoxication, etc)

Overall	13%	19%	24%		17%		27%	
2024	8%	34%		22%		14%	2	22%
2023	13%	27%	2.	2%	1	9%		20%

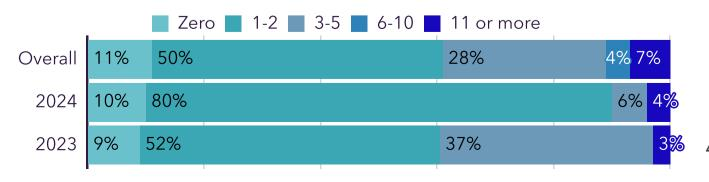
In the last 12 months, have you personally had any contact with the San Francisco police, in-person, over the phone, or in some other way?



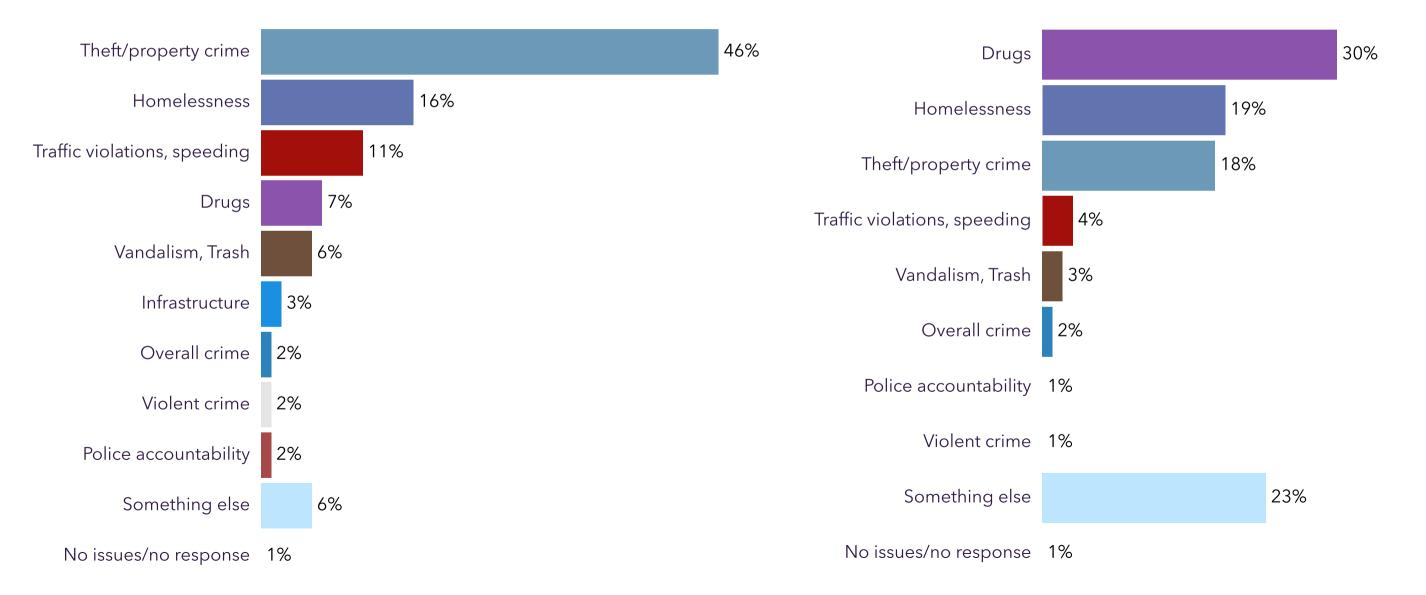
How many times have you interacted with a member or members of the SFPD in the last year?



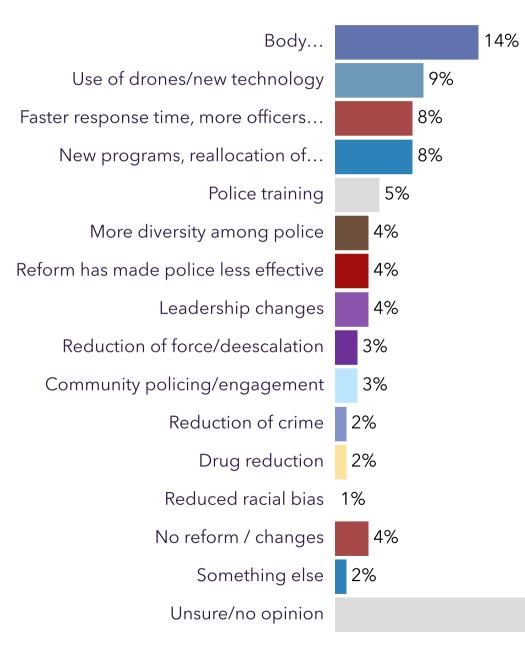
How many of the times you interacted with the SFPD in the last year were voluntary interactions?



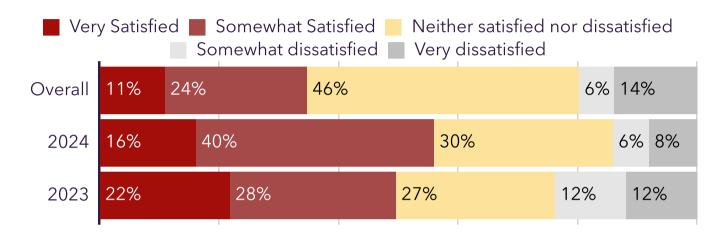
In your own words, what is the number one issue or problem in your neighborhood that you would like the police to deal with? In your own words, what is the number one issue or problem across the whole city that you would like the police to deal with?



In your opinion, what was the most significant police reform undertaken by the SFPD in the past 5 years?



How satisfied are you with how the SFPD implemented the police reform you noted?



To what extent do you agree or disagree that the SFPD addresses problems that concern people in your neighborhood?

Stron	gly disa	gree 📕 Disagree		Don	't know 📕	Agree 🗖 S	Stror	igly agree
Overall	12%	23%	8%	41	%			15%
2024	11%	29%		7%	34%		19	9%
2023	11%	32%		5%	29%	2	4%	

I frequently see police patrols in my neighborhood.

Overall	19% 35%			<mark>3%3</mark>	1%		12%
2024	17%	41%		5	<mark>%</mark> 23%	1	5%
2023	31%		28%	19	% 25%	10	6%

Police officers in your neighborhood can be relied on to be there when you need them.

Overall	15%		21%	, >		13%		39	%		13%
2024	7%	21%			17%		42	%			14%
2023	21% 23%				8%)	32%		16%		

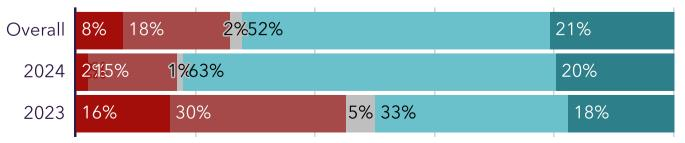
Police in my neighborhood treat people with respect.

Stror	ngly di	sagre	e 📕	Disagr	ee	Don't know	Agree	Stroi	ngly agree
Overall	4%10)%	18%		52%	/ >			16%
2024	4%12	2%	22%	6		49%			14%
2023	8%	14%		10%	52%	, >			16%

Police in my neighborhood take time to listen to people.

Overall	9%	14% 26%		%	38%			14%		
2023	14%		13%		16%		41	%		15%
2024	<mark>3</mark> %8%	37	7%					38%		14%

To what extent do you agree or disagree that in general, you feel safe in your neighborhood?



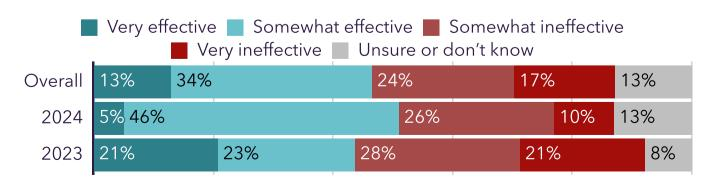
The SFPD officers de-escalate or reduce the tension in high stress situations.

Strongly disagree			D	isagree 📃	Do	on't	know 📘	Agree	Stro	ongly a	gree
Overall	6%	14%	299	29%		39%			119		1%
2024	4%2	<mark>4%</mark> 20% 21%			489	%				8%	
2023	10%	16%		25%			36%			149	%

The police in my neighborhood only use force when necessary.

Overall	4%9%	6 32%		41%	13%
2024	<mark>4%</mark> 5%	<mark>6</mark> 43%		37%	11%
2023	8% 16% 25%		29%	23%	

To what extent do you believe SFPD is effective at solving crimes?



When public safety issues are brought up by the community, how responsive has the San Francisco Police Department been in

addressing them?

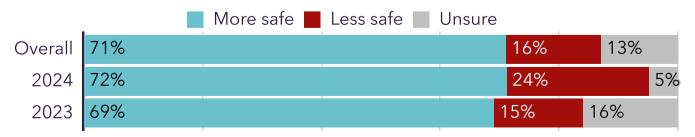
	Very resp	onsive	Somewha	at responsive	e 📕 Not very	responsive					
Not at all responsive 📃 Don't know											
Overall	14%	31%		24%	10%	21%					
2024	12%	43%		2	.3%	<mark>4%</mark> 19%					
2023	23%		33%		18% 2	1%	6%				

If you could choose, would you prefer to see more or fewer SFPD officers patrolling your neighborhood?

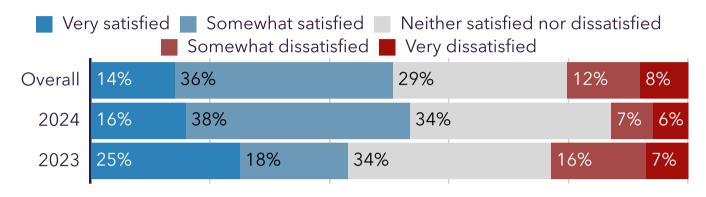
	More officers	patrolling 📕	Fewer officer	s patrolling	y 📃 U	Jnsure	
Overall	72%				14%	149	6
2024	58%			34%			8%
2023	69%			17	7%	149	6

When you see a police officer in your neighborhood does that make

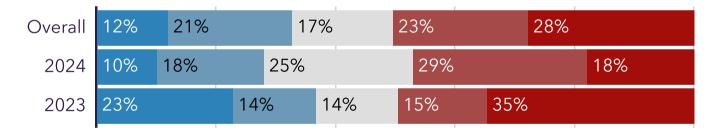




How satisfied are you with the job being done by the SFPD to address violent crime? (Murder, Rape, Assault, Robbery)



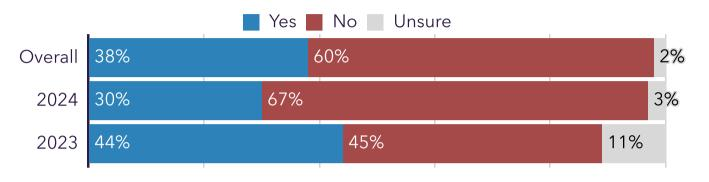
How satisfied are you with the job being done by the SFPD to address property crime? (Car Theft, Burglary, Arson, Car Break-ins)



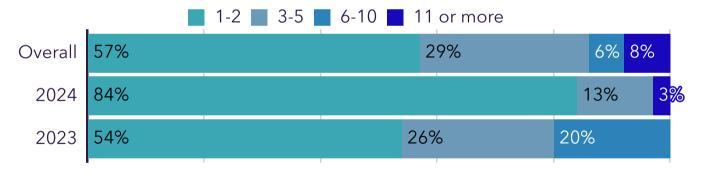
How satisfied are you with the job being done by the SFPD to address "quality-of-life" crimes? (Vandalism, public intoxication, etc)

Overall	13%	19%	24%	17%	27%	
2024	16%	11% 31	%	29%		12%
2023	18%	20%	20%	13%	29%	

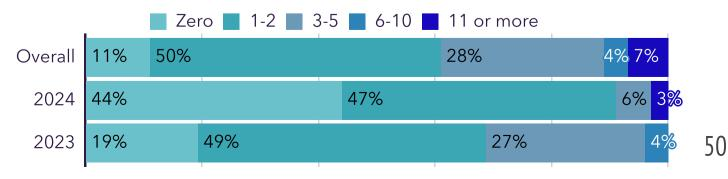
In the last 12 months, have you personally had any contact with the San Francisco police, in-person, over the phone, or in some other way?



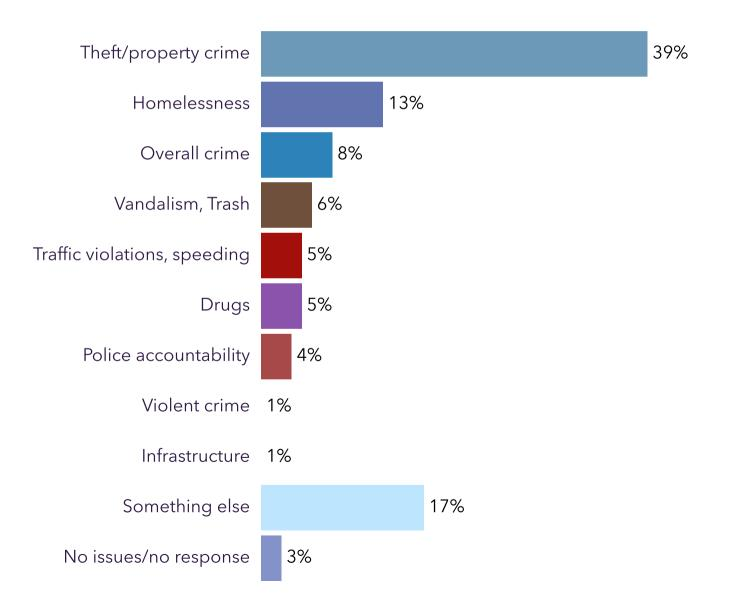
How many times have you interacted with a member or members of the SFPD in the last year?



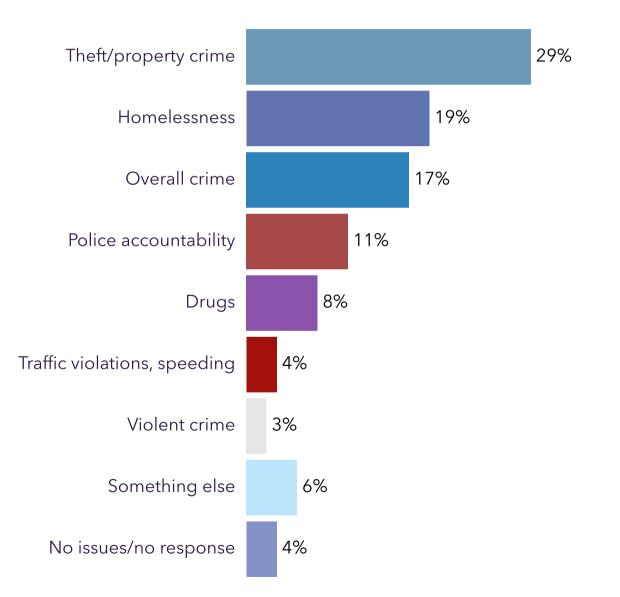
How many of the times you interacted with the SFPD in the last year were voluntary interactions?



In your own words, what is the number one issue or problem in your neighborhood that you would like the police to deal with?

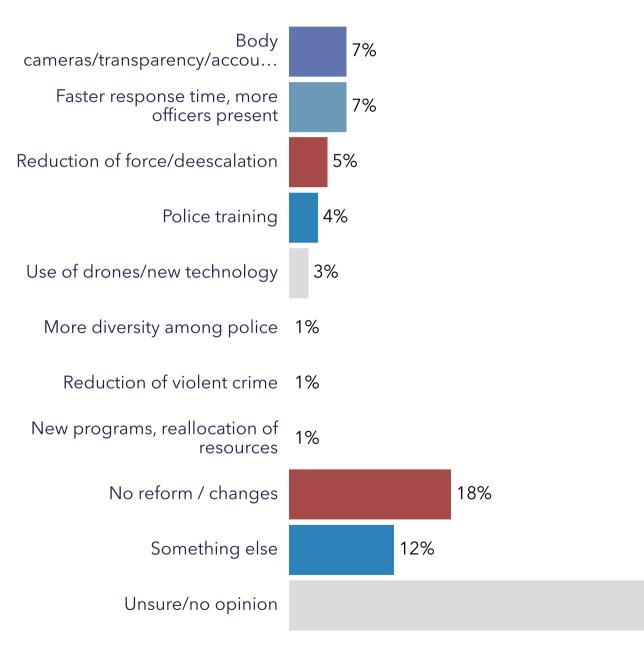


In your own words, what is the number one issue or problem across the whole city that you would like the police to deal with?

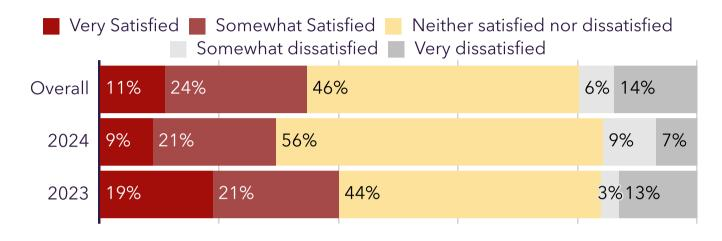


43%

In your opinion, what was the most significant police reform undertaken by the SFPD in the past 5 years?



How satisfied are you with how the SFPD implemented the police reform you noted?



To what extent do you agree or disagree that the SFPD addresses problems that concern people in your neighborhood?

Stron	igly di	sagree	Disagree		Don't know	Agree 🗾 St	trongly	agree
Overall	12%	23%	8	8%	41%		15	%
2024	14%	20%	5 79	% !	50%			10%
2023	7%	26%	3%	36%	, >	29%		

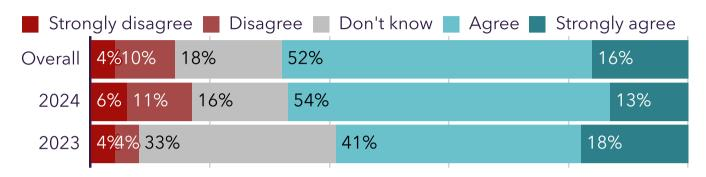
I frequently see police patrols in my neighborhood.

Overall	19%	35%		<mark>3%</mark> 31%		1%	12%	
2024	21%	34%	, ,		5%	30%		10%
2023	27%		20%	4% <mark>4</mark> 1	%			8%

Police officers in your neighborhood can be relied on to be there when you need them.

Overall	15%	21%		139	%	39%			13%
2024	22%		24%			15%	29%		10%
2023	<mark>4%</mark> 4% 33%				41%	6		19%	

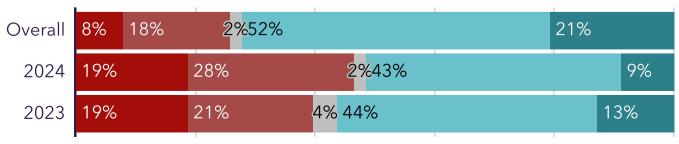
Police in my neighborhood treat people with respect.



Police in my neighborhood take time to listen to people.

Overall	9%	14%		26%		38%			14%	
2024	14%	25	5%		21%		32%			7%
2023	35%	31%			40%			21%		

To what extent do you agree or disagree that in general, you feel safe in your neighborhood?



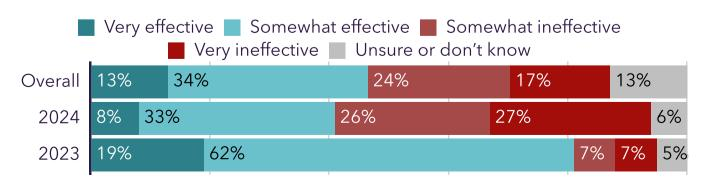
The SFPD officers de-escalate or reduce the tension in high stress situations.

Stron	gly c	lisagree	Disagr	ee 📕 Don'	t know 📕	Agree 📕 St	rongly a	gree
Overall	6%	14%	29%		39%		1	1%
2024	8%	20%	20	%	44%			9%
2023	4%9	% 31%		37	'%		19%	

The police in my neighborhood only use force when necessary.

Overall	<mark>4%</mark> 9%	32%		41%		13%
2024	<mark>3</mark> %13%	23%	49%	,)		12%
2023	<mark>2</mark> ‰ 30%	,	42%		21%	

To what extent do you believe SFPD is effective at solving crimes?



When public safety issues are brought up by the community, how responsive has the San Francisco Police Department been in

addressing them?

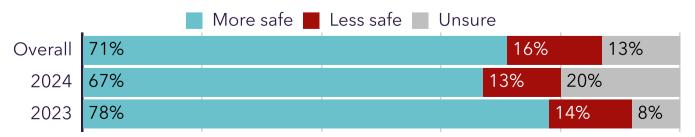
	Very responsive 📕 Somewhat responsive 📕 Not very responsive 📕 Not at all responsive 📕 Don't know									
Overall	14%	31%		24%		10%	21%			
2024	7% 35%	,	1	9%	17%		22%			
2023	48%			28%		1	6%	<mark>2%</mark> 6%		

If you could choose, would you prefer to see more or fewer SFPD officers patrolling your neighborhood?

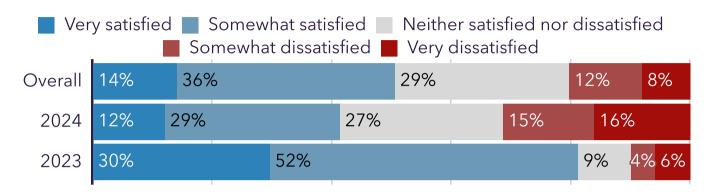
	More officers	patrolling 📕	Fewer officers	patrolling	Uns	ure	
Overall	72%				14%	14%	
2024	72%				16%	12%	, >
2023	77%				18%		6%

When you see a police officer in your neighborhood does that make

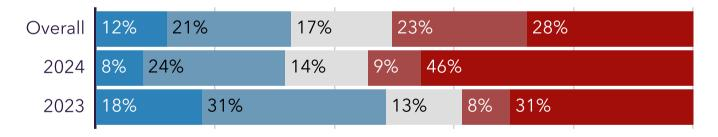
you feel more safe or less safe?



How satisfied are you with the job being done by the SFPD to address violent crime? (Murder, Rape, Assault, Robbery)



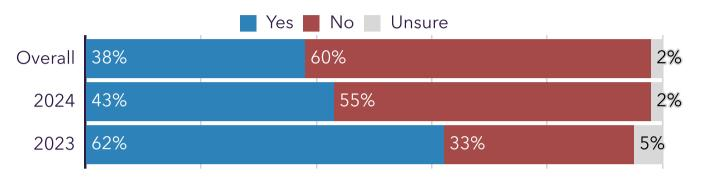
How satisfied are you with the job being done by the SFPD to address property crime? (Car Theft, Burglary, Arson, Car Break-ins)



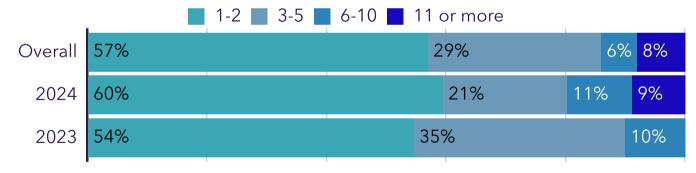
How satisfied are you with the job being done by the SFPD to address "quality-of-life" crimes? (Vandalism, public intoxication, etc)

Overall	13%	19%	24%		179	%	27%	
2024	12%	17%	22%	9%		40%		
2023	13%	36%		14%)	7%	29%	

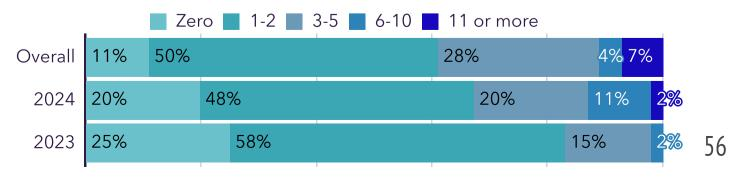
In the last 12 months, have you personally had any contact with the San Francisco police, in-person, over the phone, or in some other way?



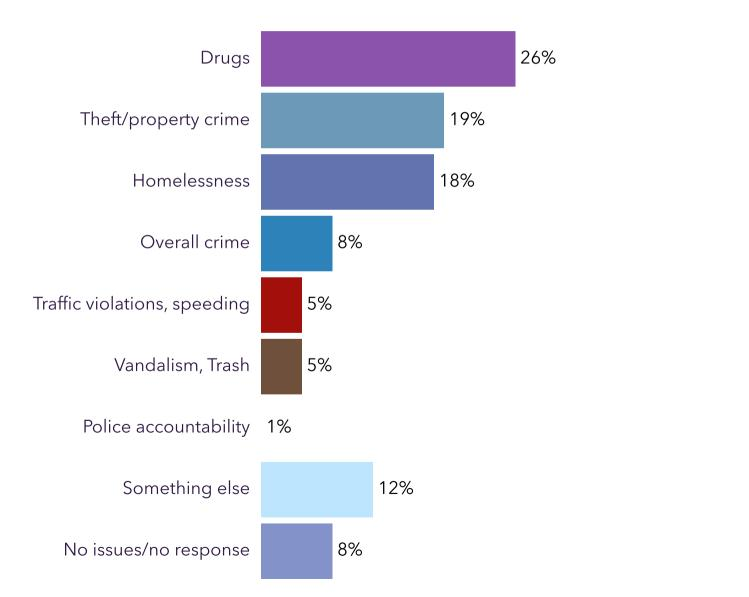
How many times have you interacted with a member or members of the SFPD in the last year?

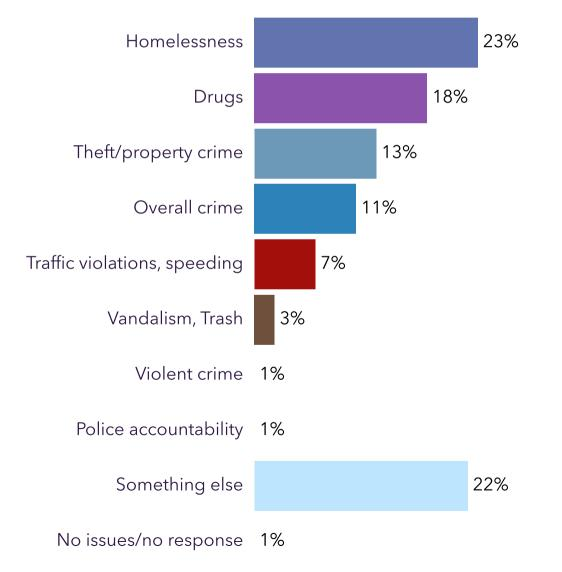


How many of the times you interacted with the SFPD in the last year were voluntary interactions?

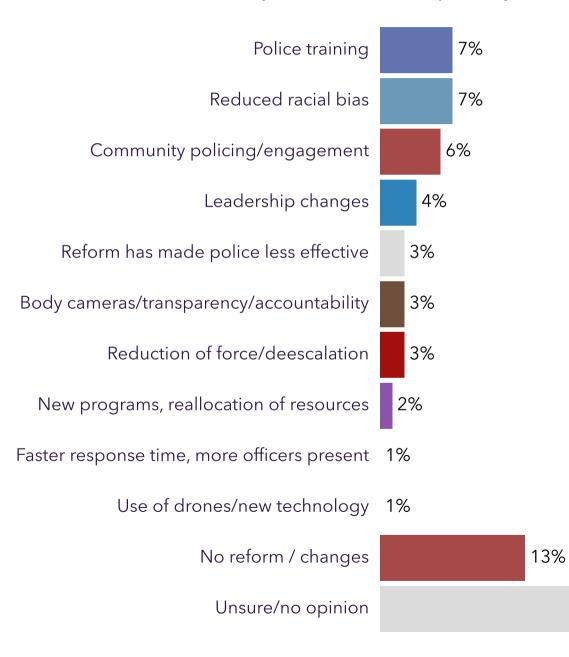


In your own words, what is the number one issue or problem in your neighborhood that you would like the police to deal with? In your own words, what is the number one issue or problem across the whole city that you would like the police to deal with?

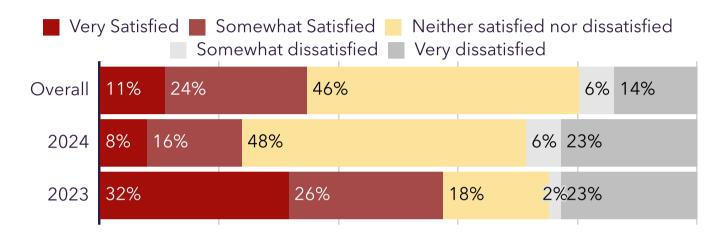




In your opinion, what was the most significant police reform undertaken by the SFPD in the past 5 years?



How satisfied are you with how the SFPD implemented the police reform you noted?



To what extent do you agree or disagree that the SFPD addresses problems that concern people in your neighborhood?

Stron	gly disa	gree	Disagre	e	Don't know	Agree	Strong	ly agree
Overall	12%	23%		8%	41%		1	5%
2024	10%	22%		8%	46%			11%
2023	<mark>5%</mark> 169	6	<mark>4%</mark> 49%				25%	

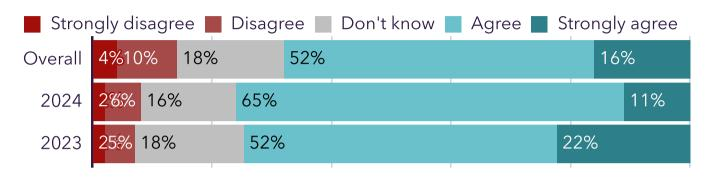
I frequently see police patrols in my neighborhood.

Overall	19%	35%	<mark>3%</mark> 31%	12%
2024	21%	37%	35%	8%
2023	23%	30%	35%	12%

Police officers in your neighborhood can be relied on to be there when you need them.

Overall	15%	21%	13%	39%	13%
2024	12%	22%	15%	36%	16%
2023	<mark>5%</mark> 10%	13%	53%		19%

Police in my neighborhood treat people with respect.



Police in my neighborhood take time to listen to people.

Overall	9%	14%	26%	38%		14%
2024	28%	28%	·	46%		16%
2023	28%	30%		40%	219	%

To what extent do you agree or disagree that in general, you feel safe in your neighborhood?



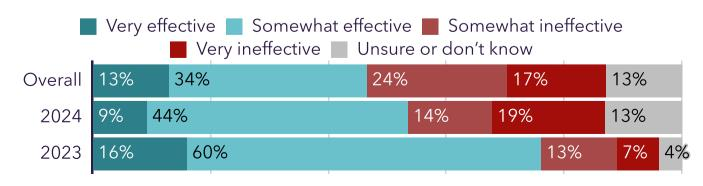
The SFPD officers de-escalate or reduce the tension in high stress situations.

Stron	Strongly disagree			Disagree	Don't	know	Agree 🔳 S	trongly	agree
Overall	6%	14	%	29%		39%			11%
2024	3%89	%	43%	-		32	2%	15	5%
2023	25%	29	9%		43%			20%	

The police in my neighborhood only use force when necessary.

Overall	4%99	% 32%			41%			13%
2024	<mark>2%</mark> 3	6%		449	%		1	6%
2023	16%	17%	50%			26%	>	

To what extent do you believe SFPD is effective at solving crimes?



When public safety issues are brought up by the community, how responsive has the San Francisco Police Department been in

addressing them?

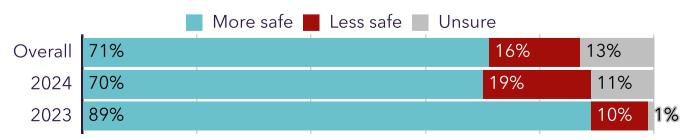
	Very re	sponsiv	e 📕 Somewhat responsive	Not very re	sponsiv	е					
Not at all responsive 📃 Don't know											
Overall	14%	31%	24%	10%	21%						
2024	9%	46%	20	5%	8%	10%					
2023	32%		41%	13%	3%	12%					

If you could choose, would you prefer to see more or fewer SFPD officers patrolling your neighborhood?

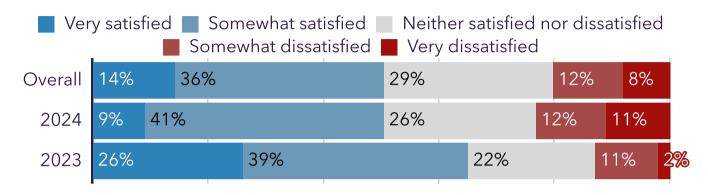
	More officers	patrolling	F	ewer officers	patrolling	Ur Ur	sure	
Overall	72%					14%	14	%
2024	77%					139	%	9%
2023	78%					7%	16%)

When you see a police officer in your neighborhood does that make

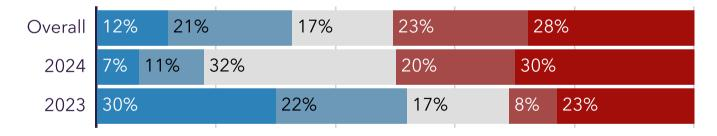
you feel more safe or less safe?



How satisfied are you with the job being done by the SFPD to address violent crime? (Murder, Rape, Assault, Robbery)



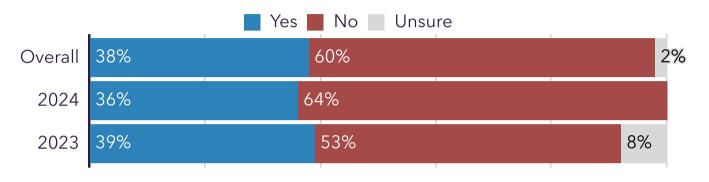
How satisfied are you with the job being done by the SFPD to address property crime? (Car Theft, Burglary, Arson, Car Break-ins)



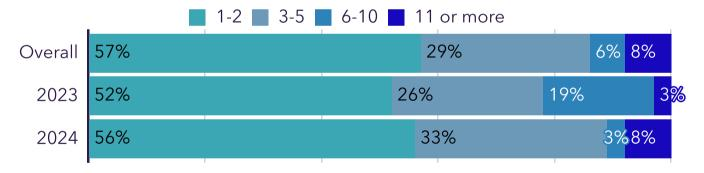
How satisfied are you with the job being done by the SFPD to address "quality-of-life" crimes? (Vandalism, public intoxication, etc)

Overall	13%	19%	24%	17%	27%	
2024	<mark>5%</mark> 31%		32%		16%	17%
2023	14%	38%		20%	11%	16%

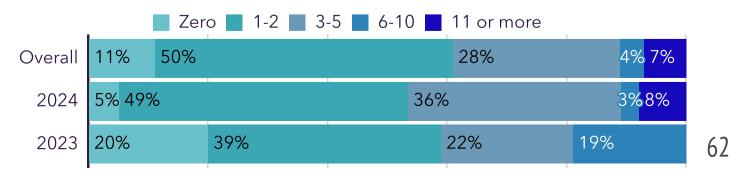
In the last 12 months, have you personally had any contact with the San Francisco police, in-person, over the phone, or in some other way?



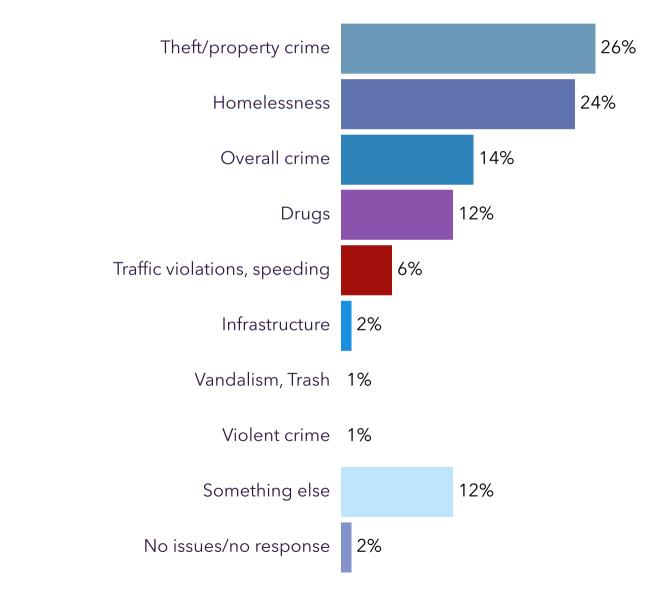
How many times have you interacted with a member or members of the SFPD in the last year?

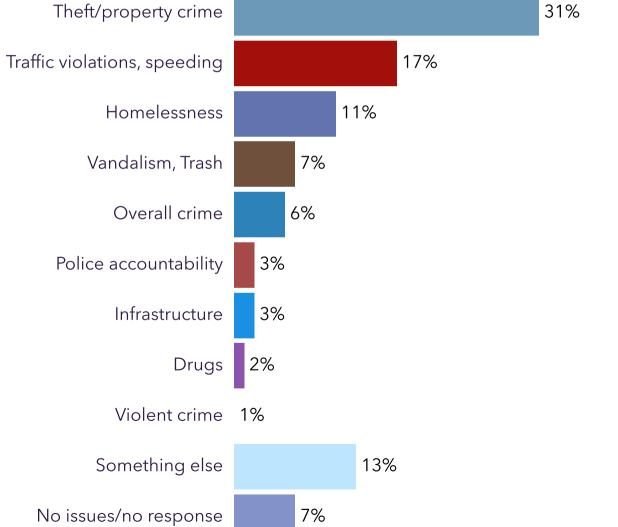


How many of the times you interacted with the SFPD in the last year were voluntary interactions?

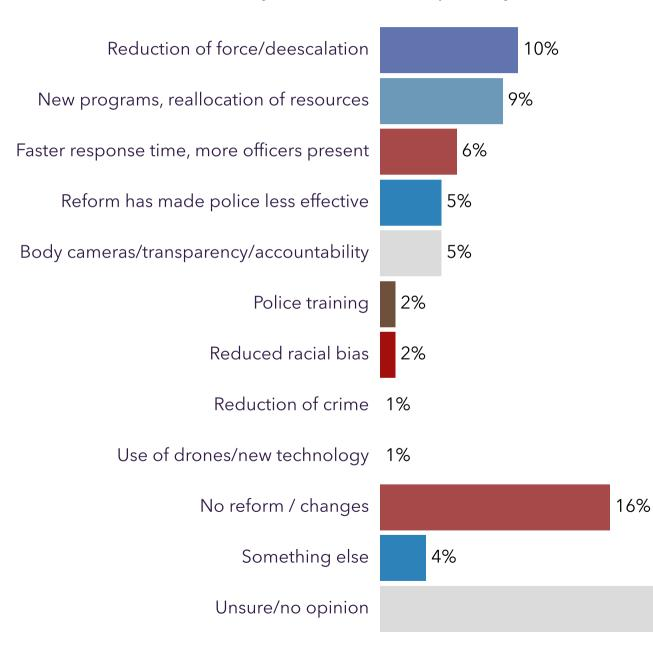


In your own words, what is the number one issue or problem in your neighborhood that you would like the police to deal with? In your own words, what is the number one issue or problem across the whole city that you would like the police to deal with?

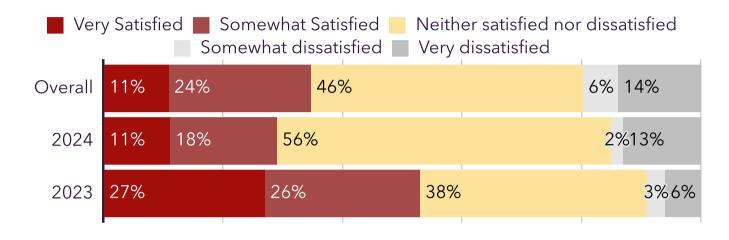




In your opinion, what was the most significant police reform undertaken by the SFPD in the past 5 years?



How satisfied are you with how the SFPD implemented the police reform you noted?



40%

To what extent do you agree or disagree that the SFPD addresses problems that concern people in your neighborhood?

Stron	gly disag	gree	Disagree		Don't know	Agree	Stro	ngly agree
Overall	12%	23%		8%	41%			15%
2024	13%	16%	29%	,		42%		
2023	14%	22%		38%	,)		25%	

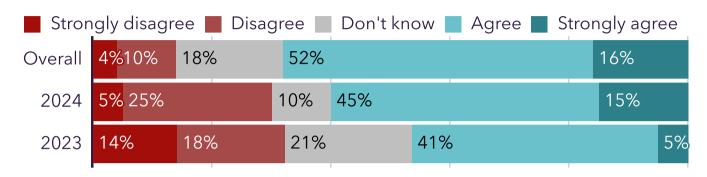
I frequently see police patrols in my neighborhood.

Overall	19%	9% 35%			<mark>3%</mark> 31%	12%		
2024	8%	27%		40%		26%		
2023	<mark>5%</mark> 3	8%		35%		23%		

Police officers in your neighborhood can be relied on to be there when you need them.

Overall	15%	21%	13%	39%		13%
2024	<mark>5%</mark> 23%	1%45%	6		26%	
2023	13%	43%		1 <mark>%40%</mark>		4%

Police in my neighborhood treat people with respect.



Police in my neighborhood take time to listen to people.

Overall	9%	14%		26%			38%	I	14%
2024	16%		21%)	12	2%	32%	209	%
2023	7%	26%		1	5%		35%	1	7%

To what extent do you agree or disagree that in general, you feel safe in your neighborhood?



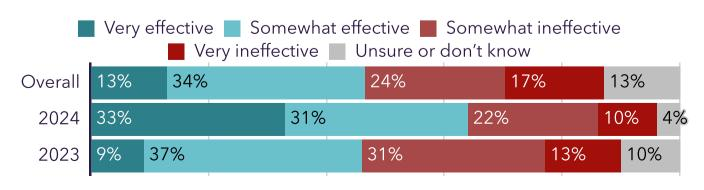
The SFPD officers de-escalate or reduce the tension in high stress situations.

Stron	gly c	lisagree	Disagree	Don't	know	Agree	Strongly agree
Overall	6%	14%	29%		39%		11%
2024	8%	20%	<mark>4%</mark> 45%			2	24%
2023	7%	35%		11%	28%		20%

The police in my neighborhood only use force when necessary.

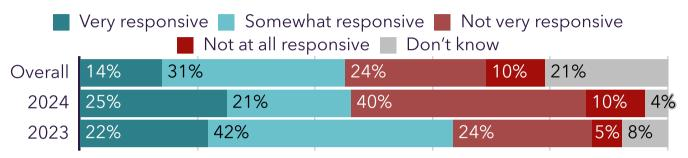
Overall	<mark>4%</mark> 9%	32%			41%		1	3%
2024	<mark>5%</mark> 16%		8%	57%			15	5%
2023	24%		1	4%	20%	31%		11%

To what extent do you believe SFPD is effective at solving crimes?



When public safety issues are brought up by the community, how responsive has the San Francisco Police Department been in

addressing them?

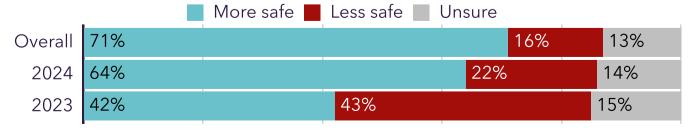


If you could choose, would you prefer to see more or fewer SFPD officers patrolling your neighborhood?

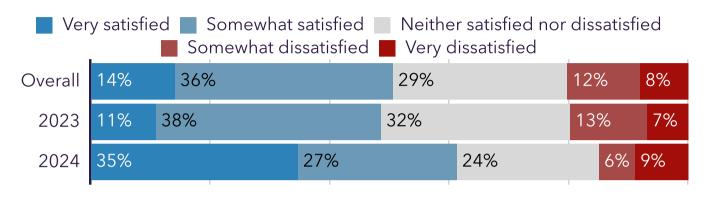
	More officers	patrolling 📕	Fewer officers	patrolling 📃 U	nsure
Overall	72%			14%	14%
2024	67%		1	26%	7%
2023	43%		31%	27%	

When you see a police officer in your neighborhood does that make





How satisfied are you with the job being done by the SFPD to address violent crime? (Murder, Rape, Assault, Robbery)



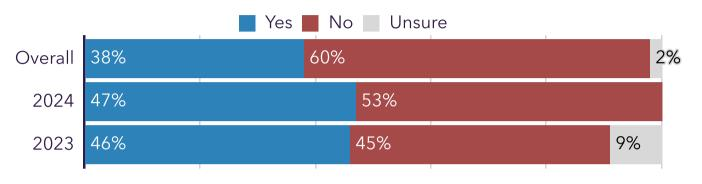
How satisfied are you with the job being done by the SFPD to address property crime? (Car Theft, Burglary, Arson, Car Break-ins)

Overall	12%	21%		179	6	23%		28%	
2024	38%	38%			24%		18%		5% 16%
2023	17%	9%	6 37	7%			17%		20%

How satisfied are you with the job being done by the SFPD to address "quality-of-life" crimes? (Vandalism, public intoxication, etc)

Overall	13%	19%	24%)		179	%	27%	
2024	45%				17%		13%	8%	18%
2023	6% 32%	,		20%	, D	2	5%		16%

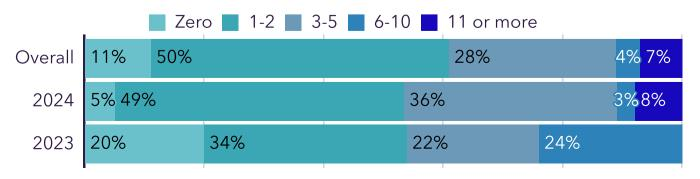
In the last 12 months, have you personally had any contact with the San Francisco police, in-person, over the phone, or in some other way?



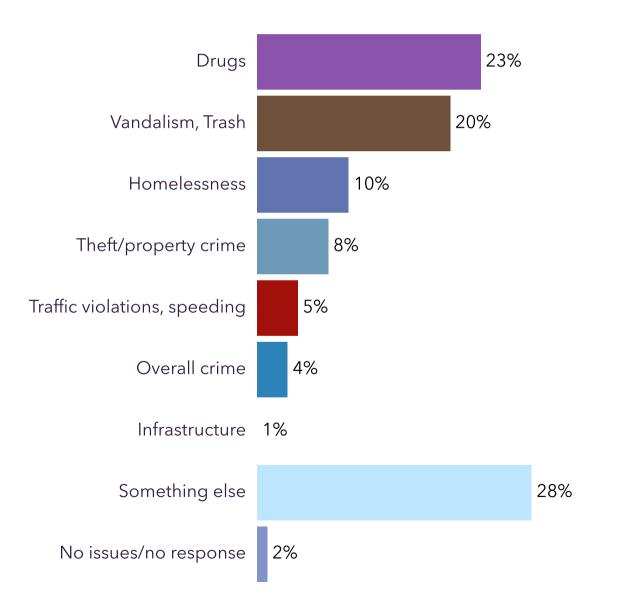
How many times have you interacted with a member or members of the SFPD in the last year?



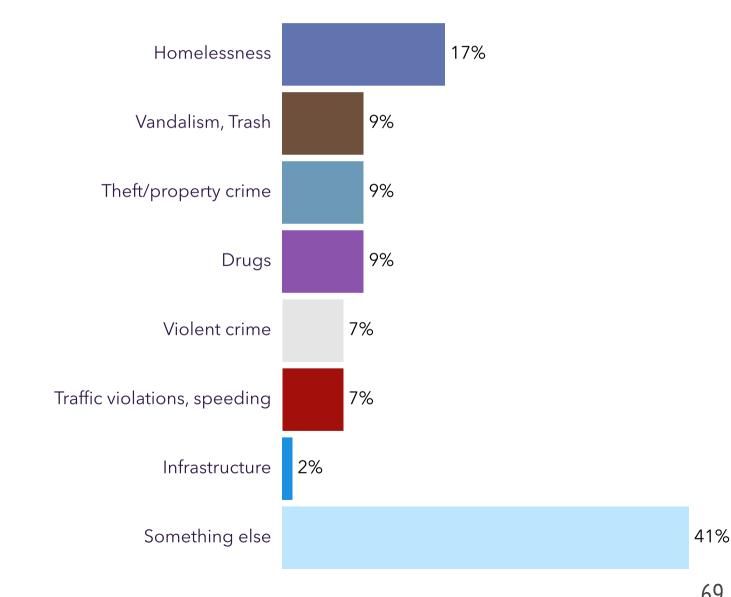
How many of the times you interacted with the SFPD in the last year were voluntary interactions?



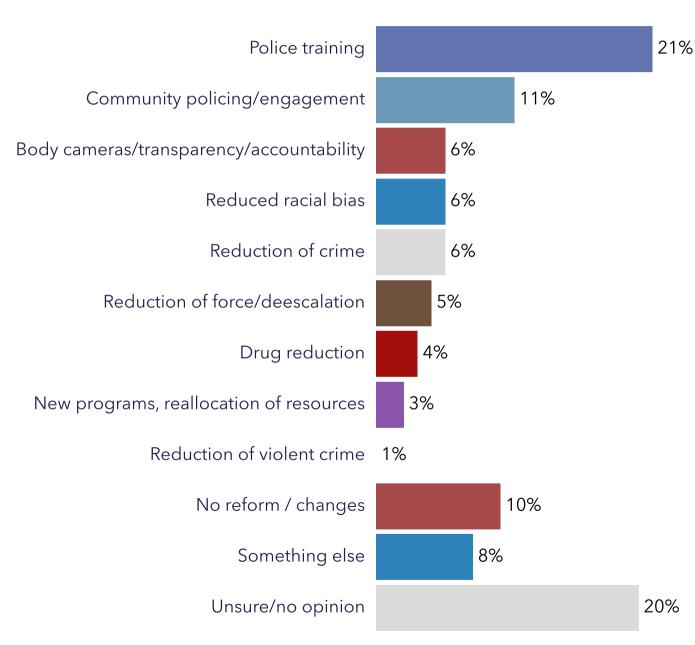
In your own words, what is the number one issue or problem in your neighborhood that you would like the police to deal with?



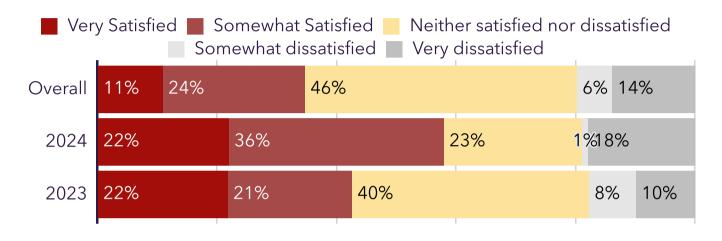
In your own words, what is the number one issue or problem across the whole city that you would like the police to deal with?



In your opinion, what was the most significant police reform undertaken by the SFPD in the past 5 years?



How satisfied are you with how the SFPD implemented the police reform you noted?



Emerson College